USA PRICE GUIDE US04-25LPG

Effective: April 1, 2025





Our story. Ok, done... so, how can we help?

+osb has been a leader in plumbing solutions for over 50 years. What began as a commitment to quality and innovation has grown into a trusted brand recognized for precision, reliability, and customer-focused service.

Our foundation is built on integrity, craftsmanship, and innovation. We believe in designing products that not only meet industry standards but set new ones—ensuring that every solution we offer brings innovation, durability, and ease of installation.

Beyond our products, we take pride in our partnerships. Whether it's supporting our valued customers, empowering our agents, or collaborating with industry professionals, we are committed to building lasting relationships and delivering excellence at every touchpoint.

Thank you for being part of our journey. We look forward to continuing to serve you with the same dedication and passion that has defined us from the beginning.

and done.



Before

Great products.
Great service.
Trusted for 50 years.



After

Great products.
Great service.
Trusted for 50 years.

TERMS AND CONDITIONS OF SALE



TAXES: Sales or Manufacturer's taxes imposed under any statutes will be added to the Invoice amount at time

of shipping. Prices shown on order acknowledgements or invoices will be honored even after an effective price increase. Prices are subject to change without notice and supersedes all previous prices

or quotes.

PRICES: Printed prices are in US Dollars and are LIST. Prices do not include and are subject to all applicable

taxes. Orders are subject to State Sales Taxes if applicable. Freight charges are extra, if applicable (see

freight terms below).

QUOTATIONS: Written quotations by +osb[™] automatically expire 30 days from date of quotation unless otherwise

indicated and are subject to termination by notice from +osb™ within that period. An +osb™ QUOTE NUMBER must be clearly indicated on all Purchase Orders in order to qualify for the quoted pricing.

TERMS: Standard and are subject to +osb[™] terms qualification.

FREIGHT: Freight is prepaid to a single destination anywhere within the Contiguous US on purchase order

minimum of \$1,500 Net. Freight is prepaid to a single destination anywhere within Alaska, Hawaii, Puerto Rico on purchase order minimum of \$3,000 Net. Freight is prepaid to a freight forwarder within the Contiguous US on purchase order minimum of \$1,500 Net. Purchase orders less than \$1,500 Net

are FOB Shanty Bay, Ontario, Canada

Shortage claims must be reported within 48 hours of receipt of goods or shipment is considered

complete. Air Freight can be arranged with a Customer Courier Account number.

ADD-ONS: For orders not yet shipped or processed, add-ons will be accepted.

Add-ons to back orders cannot be accommodated. Please place a new Purchase Order.

BACKORDERS: Back orders will be shipped unless noted otherwise on the Packing Slip.

All back orders are freight prepaid. Drop-shipment back orders will automatically be cancelled.

At time of order please advise if back orders should be automatically cancelled.

RETURNS: Please contact +osb[™] for a written Returned Merchandise Authorization (RMA) number. No material

shall be returned to +osb™ without an RMA number from +osb™. All RMA returns must be returned prepaid. Collect RMA return shipments will not be accepted. A 25% re-stocking charge will be applied to all returned stock. Material found to be defective will receive full credit. Product must be in re-sellable

condition. Products deemed obsolete, special or made-to-order are non-returnable.

MAP POLICY: Please visit https://www.osb.ca/company/terms-conditions for our complete MAP Policy.

WARRANTY: +osb™ products are warranted for 5 years, from date of purchase, against workmanship and/or mate-

rial defects only. +osb™ is not responsible for any labour incurred to replace or repair product.

LIABILITY LIMITATION: +osb™ liability shall in no event exceed the total purchase price of the product. +osb™ shall in no event

be responsible for any loss of business or profits, downtime or delay, loss of property, repair or material costs or any consequential loss or damage associated with the product. +osb™ shall not be held

liable for any product failure due to abuse, misuse, misapplication or improper installation.

NOTE: +osb[™] reserves the right to correct errors in product specifications or prices due to typographical,

clerical or engineering errors. $+osb^{\mathsf{m}}$ also reserves the right to change product specifications, design,

construction or any of the aforementioned Terms & Conditions of Sale without notice.

TRADEMARKS: +osb[™]. +osb and done[™]. The Red Drain Company[™]. Total 1[™].

Cable Drive". ID357°. ITD35°. ITD5135°. Island Tub Drain". ITD". Your job just got easier".

FRZERO^{50°}. The Colour Red applies to the Drain°.

TABLE OF CONTENTS

| Section 01 - LAV DRAINS | | | Z |
|---|-------|-------|-----------|
| Section 02 - ISLAND TUB DRAIN® FREESTANDING TUB DRAINS | | | 1 |
| Section 03 - SHOWER & SPECIALTY FLOOR DRAINS | | | 1 |
| Section 04 - TOTAL 1™ 2-in-1 Offset & Direct Drain Bath Waste sys | tem | ABS | PVC |
| CLICKER® CLOSURE | | 21 | 25 |
| LIFT & TURN CLOSURE | | 22 | 26 |
| | | | |
| PLUG & CHAIN CLOSURE | | 23 | 27 |
| TIP-TOE CLOSURE | | 24 | 28 |
| ROUGH-IN AND TRIM | | | 29-32 |
| Section 05 - WASTE & OVERFLOW | ABS | PVC | BRASS |
| CLICKER® CLOSURE | 34-35 | 46-47 | 58-59 |
| LIFT & TURN CLOSURE | 36-37 | 48-49 | 60-61 |
| PLUG & CHAIN CLOSURE | 38-39 | 50-51 | 62-63 |
| PUSH-PULL CLOSURE | 40-41 | 52-53 | 64-65 |
| TIP-TOE CLOSURE | 42-43 | 54-55 | 66-67 |
| TWIRL™ CLOSURE | 44-45 | 56-57 | 68-69 |
| ROUGH-IN AND TRIM | | | 75-82 |
| CABLE-DRIVE® CLOSURE | 70 | 71 | 72 |
| CABLE-DRIVE® ROUGH-IN AND TRIM | | | 73-74 |
| FILL & DRAIN® WASTE & OVERFLOW | | | 83 |
| CLAW FOOT STYLE WASTE & OVERFLOW | | | 83 |
| TRIP LEVER WASTE & OVERFLOW | | | 84 |
| INTEGRAL BATH TUB DRAINS | 85 | 86 | 87-88 |
| UNIVERSAL TRIM KITS | 89 | | |
| WASTE & OVERFLOW - PARTS | | | 90-92 |
| Section 06 - NEW! +osb luxe LUXURY SHOWER DRAIN SYSTEM | | | , , , , _ |

osbplumbing.com 1

FINISHES*



 $^{^{\}star}\mbox{Images}$ are for illustrative purposes only. Actual finish appearance may vary.

ABBREVIATIONS

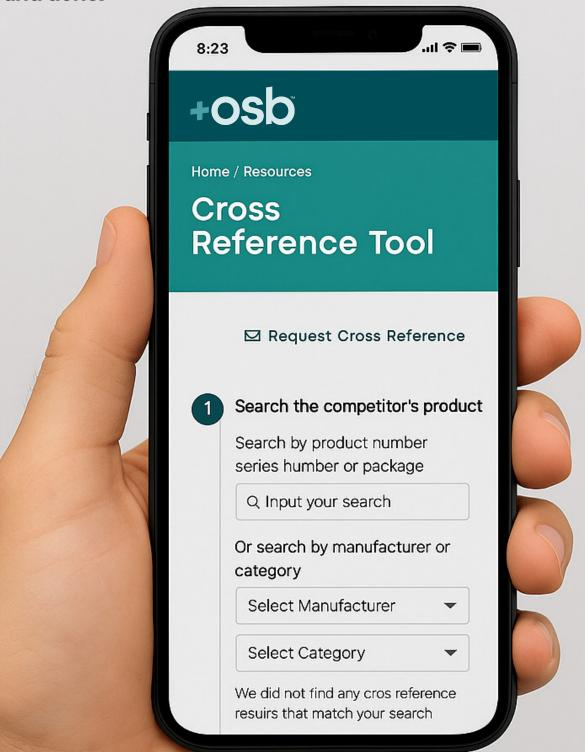
| C.O. | Without Overflow |
|------|-----------------------|
| CPS | Copper Pipe Standard |
| FIP | Female Iron Pipe |
| GA | Gauge |
| IPS | Iron Pipe Standard |
| MIP | Male Iron Pipe |
| MIPT | Male Iron Pipe Thread |
| N/A | Not Available |

| NLA | No Longer Available | | | | | | | |
|------|---------------------|--|--|--|--|--|--|--|
| OD | Outside Diameter | | | | | | | |
| P.O. | With Overflow | | | | | | | |
| PC | Piece | | | | | | | |
| RB | Rough Brass | | | | | | | |
| SJ | Slip Joint | | | | | | | |
| SS | Stainless Steel | | | | | | | |
| TLPC | Tailpiece | | | | | | | |

Cross it. Match it. Done.

Our new Cross Reference Tool makes it easy to find the matching +osb™ part by simply entering a competitor's part number. If there's no match yet, just submit a request and we'll get to work. Fast, accurate, and built to make your job easier.

and done.





Section 01 - LAVATORY DRAINS



| | PART # | STYLE | BODY | MATERIAL | LENGTH | FINISH | GAUGE | LIST PRICE |
|--|--------|-------|------|----------|--------|--------|-------|---------------|
|--|--------|-------|------|----------|--------|--------|-------|---------------|

P.O. Plugs (With Overflow)



| <u> </u> | | | | | | | |
|--------------|----------|-----|-------|-----|---------------------|------|----------|
| P.O. Clicker | B | | | | | | |
| 3600Q-CP | Straight | 2pc | Brass | 6" | Chrome Plated | 20GA | \$54.34 |
| 3600Q-BCP | Straight | 2pc | Brass | 6" | Brass Chrome Plated | 20GA | \$69.98 |
| 3600Q-BN | Straight | 2pc | Brass | 6" | Brushed Nickel | 20GA | \$159.13 |
| 3600Q-MBL | Straight | 2pc | Brass | 6" | Matte Black | 20GA | \$159.13 |
| 3600Q-POLN | Straight | 2pc | Brass | 6" | Polished Nickel | 20GA | \$159.13 |
| 3600Q-VB | Straight | 2pc | Brass | 6" | Venetian Bronze | 20GA | \$159.13 |
| 3600Q-W | Straight | 2pc | Brass | 6" | White | 20GA | \$159.13 |
| 3600Q-8CP | Straight | 2pc | Brass | 8" | Chrome Plated | 20GA | \$56.91 |
| 3600Q-8BCP | Straight | 2pc | Brass | 8" | Brass Chrome Plated | 20GA | \$76.43 |
| 3600WCQ-BCP | Offset | Зрс | Brass | N/A | Brass Chrome Plated | 17GA | \$142.41 |
| 3600WCQ-BN | Offset | 3рс | Brass | N/A | Brushed Nickel | 17GA | \$343.48 |



| P.O. Da | P.O. Daisy™ Grid | | | | | | | | | | | | |
|---------|------------------|----------|-----|-------|-----|----------------|------|----------|--|--|--|--|--|
| 37D | | Straight | 2pc | Brass | 8" | Chrome Plated | 17GA | \$54.40 | | | | | |
| 37D-BN | | Straight | 2рс | Brass | 8" | Brushed Nickel | 17GA | \$112.79 | | | | | |
| 37DWC | | Offset | Зрс | Brass | N/A | Chrome Plated | 17GA | \$86.08 | | | | | |



| P.O. Flush Clicker® | | | | | | | | | | | | |
|---------------------|----------|-----|-------|----|---------------------|------|----------|--|--|--|--|--|
| 3600KQ-BCP | Straight | 2pc | Brass | 9" | Brass Chrome Plated | 20GA | \$149.18 | | | | | |
| 3600KQ-BN | Straight | 2pc | Brass | 9" | Brushed Nickel | 20GA | \$170.92 | | | | | |
| 3600KQ-POLN | Straight | 2pc | Brass | 9" | Polished Nickel | 20GA | \$170.92 | | | | | |



| P.O. Mechanical Pop-up | | | | | | | | | | | | | |
|------------------------|----------|-----|-----------|----|-----------------|------|----------|--|--|--|--|--|--|
| 3695 | Straight | Зрс | Brass | 8" | Chrome Plated | 20GA | \$44.52 | | | | | | |
| 3698P-CP | Straight | 1pc | Brass | 8" | Chrome Plated | 17GA | \$65.03 | | | | | | |
| 3698P-BN | Straight | 1pc | Brass | 8" | Brushed Nickel | 17GA | \$158.03 | | | | | | |
| 3698P-POLN | Straight | 1pc | Brass | 8" | Polished Nickel | 17GA | \$173.83 | | | | | | |
| 5050 | Straight | 2pc | Brass/ABS | 8" | Chrome Plated | | \$31.44 | | | | | | |

US04-25LPGEffective April 1, 2025

Section 01 - LAVATORY DRAINS

| PART # STYLE BODY MATERIAL LENGTH FINISH GAUGE LIST PRICE |
|---|
|---|

P.O. Plugs (With Overflow)



| <u>, </u> | | | | | | | | | | | | |
|--|----------|-----|-------|-----|-----------------|------|----------|--|--|--|--|--|
| P.O. Open Grid | | | | | | | | | | | | |
| 3700 | Straight | 2pc | Brass | 8" | Chrome Plated | 17GA | \$34.57 | | | | | |
| 3700MBL | Straight | 2pc | Brass | 8" | Matte Black | 17GA | \$169.07 | | | | | |
| 3700-SS | Straight | 2pc | SS | 8" | Stainless Steel | 17GA | \$36.91 | | | | | |
| 3700WC | Offset | Зрс | Brass | N/A | Chrome Plated | 17GA | \$67.00 | | | | | |
| 3700WC-BN | Offset | 3рс | Brass | N/A | Brushed Nickel | 17GA | \$210.01 | | | | | |
| 3700WC-MBL | Offset | 3рс | Brass | N/A | Matte Black | 17GA | \$221.07 | | | | | |
| 3700WC-SS | Offset | Зрс | SS | N/A | Stainless Steel | 17GA | \$72.14 | | | | | |



| P.O. Plug & | Chain | | | | | | |
|-------------|----------|-----|-------|-----|---------------|------|----------|
| 5697P | Straight | 1pc | ABS | 8" | Chrome Plated | | \$15.79 |
| 5697CP | Straight | 1pc | ABS | 8" | Chrome Plated | | \$17.88 |
| 3697 | Straight | 1pc | Brass | 6" | Chrome Plated | 22GA | \$25.61 |
| 3601 | Straight | Зрс | Brass | 6" | Chrome Plated | 20GA | \$33.69 |
| 3600 | Straight | 2pc | Brass | 6" | Chrome Plated | 17GA | \$45.17 |
| 3600-8CP | Straight | 2pc | Brass | 6" | Chrome Plated | 17GA | \$48.41 |
| 3600PP-CP | Straight | Зрс | Brass | 6" | Chrome Plated | 17GA | \$59.36 |
| 3697A | Straight | 1pc | Brass | 8" | Chrome Plated | 20GA | \$29.15 |
| 3602 | Straight | Зрс | Brass | 8" | Chrome Plated | 20GA | \$65.55 |
| 3600WC | Offset | Зрс | Brass | N/A | Chrome Plated | 17GA | \$130.04 |

Section 01 - LAVATORY DRAINS



| PART# | STYLE | BODY | MATERIAL | LENGTH | FINISH | GAUGE | LIST PRICE |
|-------|-------|------|----------|--------|--------|-------|---------------|
|-------|-------|------|----------|--------|--------|-------|---------------|

C.O. Plugs (Less Overflow)



| C.O. Clicker® | | | | | | | | |
|---------------|------------|----------|-----|-------|----|---------------------|------|----------|
| | 3636AQ-CP | Straight | 2pc | Brass | 6" | Chrome Plated | 22GA | \$65.03 |
| | 3636AQ-BCP | Straight | 2pc | Brass | 6" | Brass Chrome Plated | 22GA | \$79.76 |
| | 3636AQ-BN | Straight | 2pc | Brass | 6" | Brushed Nickel | 22GA | \$167.29 |

| C.O. Clicker | C.O. Clicker® w/Extended Thread (3") | | | | | | | | | |
|--------------|--------------------------------------|-----|-------|----|---------------------|------|----------|--|--|--|
| 3636AQX-BCP | Straight | 2pc | Brass | 6" | Brass Chrome Plated | 22GA | \$93.39 | | | |
| 3636AQX-BN | Straight | 2pc | Brass | 6" | Brushed Nickel | 22GA | \$175.65 | | | |



| C.O. Daisy™ | ' Grid | | | | | | |
|-------------|----------|-----|-------|-----|-----------------|------|----------|
| 3737 | Straight | 2pc | Brass | 8" | Chrome Plated | 17GA | \$55.95 |
| 3737BN | Straight | 2pc | Brass | 8" | Brushed Nickel | 17GA | \$89.49 |
| 3737-SS | Straight | 2pc | SS | 10" | Stainless Steel | 17GA | \$57.67 |
| 3737WC | Offset | Зрс | Brass | N/A | Chrome Plated | 17GA | \$97.35 |
| 3737WC-BN | Offset | 3рс | Brass | N/A | Brushed Nickel | 17GA | \$127.82 |



| C.O. Mechan | ical Pop-u | | | | | | |
|-------------|------------|-----|-------|----|---------------|------|---------|
| 3636P-CP | Straight | 3рс | Brass | 8" | Chrome Plated | 20GA | \$51.37 |



| C.O. Open Grid | | | | | | | | | |
|----------------|----------|-----|-------|-----|---------------|------|---------|--|--|
| 3719 | Straight | 2pc | Brass | 8" | Chrome Plated | 17GA | \$34.57 | | |
| 3719WC | Offset | Зрс | Brass | N/A | Chrome Plated | 17GA | \$67.00 | | |

US04-25LPG

Effective April 1, 2025

Section 01 - LAVATORY DRAINS

| PART # | STYLE | BODY | MATERIAL | LENGTH | FINISH | GAUGE | LIST PRICE |
|--------|-------|------|----------|--------|--------|-------|---------------|
|--------|-------|------|----------|--------|--------|-------|---------------|

C.O. Plugs (Less Overflow)



| C.O. Plug & | C.O. Plug & Chain | | | | | | | | | |
|-------------|-------------------|-----|-------|----|---------------|------|---------|--|--|--|
| 3636 | Straight | 1pc | Brass | 6" | Chrome Plated | 22GA | \$31.77 | | | |
| 3636A-CP | Straight | 2pc | Brass | 6" | Chrome Plated | 22GA | \$44.96 | | | |

Hooded Fixed Cover C.O. Lavatory Drains



| w/Thread Co | w/Thread Cover | | | | | | | | | |
|-------------|----------------|-----|-------|----|-----------------|------|----------|--|--|--|
| 3783V-BN | Straight | 2pc | Brass | 8" | Brushed Nickel | 17GA | \$334.57 | | | |
| 3783V-VB | Straight | 2pc | Brass | 8" | Venetian Bronze | 17GA | \$352.18 | | | |

Section 01 - LAVATORY DRAINS



| PART # STYLE BODY MATERIAL LENGTH FINISH GAUGE | LIST PRICE |
|--|---------------|
|--|---------------|

Vessel Lavatory Drains



| _ | , | | | | | | | | | | | |
|----------------------|------------|----------|-----|-------|----|-----------------|------|----------|--|--|--|--|
| Vessel C.O. Clicker® | | | | | | | | | | | | |
| | 3535Q-CP | Straight | 2pc | Brass | 6" | Chrome Plated | 20GA | \$139.82 | | | | |
| | 3535Q-BN | Straight | 2pc | Brass | 6" | Brushed Nickel | 20GA | \$214.69 | | | | |
| | 3535Q-MBL | Straight | 2pc | Brass | 6" | Matte Black | 20GA | \$246.88 | | | | |
| | 3535Q-POLN | Straight | 2pc | Brass | 6" | Polished Nickel | 20GA | \$246.88 | | | | |
| | 3535Q-VB | Straight | 2pc | Brass | 6" | Venetian Bronze | 20GA | \$246.88 | | | | |
| | 3535QX-CP | Straight | 2pc | Brass | 7" | Chrome Plated | 20GA | \$146.81 | | | | |
| | 3535QX-BN | Straight | 2pc | Brass | 7" | Brushed Nickel | 20GA | \$225.41 | | | | |



| Vessel C.O. Daisy™ Grid | | | | | | | | | |
|-------------------------|----------|-----|-------|----|----------------|------|----------|--|--|
| 38D-CP | Straight | 2pc | Brass | 6" | Chrome Plated | 20GA | \$125.84 | | |
| 38D-BN | Straight | 2pc | Brass | 6" | Brushed Nickel | 20GA | \$176.18 | | |



| Vessel P.O. | Clicker® | | | | | | |
|-------------|----------|-----|-------|----|---------------------|------|----------|
| 3500Q-CP | Straight | 2pc | Brass | 6" | Chrome Plated | 20GA | \$139.82 |
| 3600Q-MBCP | Straight | 2pc | Brass | 6" | Brass Chrome Plated | 20GA | \$149.18 |
| 3500Q-BN | Straight | 2pc | Brass | 6" | Brushed Nickel | 20GA | \$214.69 |
| 3500Q-MBL | Straight | 2pc | Brass | 6" | Matte Black | 20GA | \$246.88 |
| 3500QX-CP | Straight | 2pc | Brass | 7" | Chrome Plated | 20GA | \$146.81 |
| 3500QX-BN | Straight | 2pc | Brass | 7" | Brushed Nickel | 20GA | \$225.41 |



Section 01 - LAVATORY DRAINS

| | PART# | DESCRIPTION | LIST PRICE |
|-----------------|-----------|--------------------------------|---------------|
| Parts (Lavatory | y Drains) | | |
| | 336 | RUBBER PLUG FOR 3697A (1-1/4") | \$1.14 |
| | 337 | RUBBER PLUG (1-3/8") | \$1.52 |
| | 3695-1 | POP-UP P.O3PC ARM SET | \$15.06 |
| | 3695-2 | POP-UP P.O3PC NUT SET | \$3.63 |
| | 3695-3 | POP-UP P.O DROP PLUG | \$5.03 |
| | 3695-4 | DROP PLUG RUBBER SEAL | \$1.10 |
| | 3698-1 | POP-UP P.O3PC ARM SET | \$15.06 |
| | 3698-2 | POP-UP P.O3PC NUT SET | \$3.63 |
| | 3698-3 | POP-UP P.O DROP PLUG | \$5.59 |
| | 3698-4 | 9" BALL ROD FOR 398P-CP | \$6.51 |
| | 3698-CLIP | BALL ARM V-CLIP | \$1.77 |
| | 3833 | 1-1/4 CP 17GA T.O.E. TUBE 90 | \$38.32 |
| | 5050-3 | POP-UP P.ODROP PLUG | N/A |

Redesigned. Because great wasn't good enough. The new ITD®

Our original Island Tub Drain® didn't just enter the market - it created one setting the benchmark for freestanding tub drains.

Now, the newest evolution of our ITD® lineup raises the bar again with a reimagined 1-piece design and category-leading features.

and done.





Visit our YouTube Channel to watch the video





Effective April 1, 2025

Section 02 - FREESTANDING BATH DRAINS



NEW! Island Tub Drain® - 1 Piece Body









Debris Cover Included

ITD60

ITD51

ITD365

| ITD60 | ABS | 2" | 1PC Testable | \$204.60 |
|--------|---------|----|--------------|----------|
| ITD51 | PVC | 2" | 1PC Testable | \$204.60 |
| ITD365 | ABS/PVC | 2" | 1PC Testable | \$224.07 |

Island Tub Drain® - 2 Piece Body









Debris Cover Included

ITD35

ITD5135

ID357

| ITD35 | ABS | 2" | 2PC Testable | \$254.65 |
|---------|-----------|----|--------------|----------|
| ITD5135 | PVC | 2" | 2PC Testable | \$254.65 |
| ID357 | Cast Iron | 2" | 2PC Testable | \$396.02 |

Side Discharge Drains: Because Jackhammers shouldn't be part of the job!

Say goodbye to breaking concrete with our Side Discharge Shower Drains.

Perfect for converting tubs to showers in concrete floor applications, this clever design connects to existing plumbing without the need to dig into the slab. It's the smart, clean, and efficient way to streamline your shower installs.

and done.





Wood Deck Drain. Set it. Forget it.

The Wood Deck Drain is your go-to for light-duty wood subfloor installs - second-floor laundry rooms, utility spaces, kitchens, lofts, and more.

It features an integrated epoxy-coated metal flange that locks the drain down tight to the subfloor, so you get a solid, worry-free fit every time. No guesswork. No callbacks.

Quick to install. Built to last. Done right the first time.









| | PART # | MATERIAL | SIZE | TYPE | ТОР | FINISH | LIST PRICE | | |
|--------------------------------|------------|-----------|------|------------|--------|-----------------|---------------|--|--|
| | | | | | | | PNICE | | |
| Shower Drains for Molded Bases | | | | | | | | | |
| | SD20-W | ABS | 2" | No-Caulk | Round | White | \$13.99 | | |
| | SD20 | ABS | 2" | No-Caulk | Round | Stainless Steel | \$21.78 | | |
| | SD35 | ABS | 2" | Adjustable | Round | Stainless Steel | \$17.04 | | |
| | SD35-W | ABS | 2" | Adjustable | Round | White | \$42.06 | | |
| | SD35-BN | ABS | 2" | Adjustable | Round | Brushed Nickel | \$65.51 | | |
| | SD35-CP | ABS | 2" | Adjustable | Round | Chrome Plated | \$65.51 | | |
| | SD35-MBL | ABS | 2" | Adjustable | Round | Matte Black | \$65.51 | | |
| | SD35-VB | ABS | 2" | Adjustable | Round | Venetian Bronze | \$65.51 | | |
| | SD35-LB | ABS | 2" | Adjustable | Round | Luxe Bronze | \$93.04 | | |
| | SD35-BG | ABS | 2" | Adjustable | Round | Brushed Gold | \$103.90 | | |
| | SD354-SS | ABS | 2" | Adjustable | Square | Stainless Steel | \$17.04 | | |
| | SD354-BN | ABS | 2" | Adjustable | Square | Brushed Nickel | \$67.78 | | |
| | SD354-MBL | ABS | 2" | Adjustable | Square | Matte Black | \$67.78 | | |
| | SD354-BG | ABS | 2" | Adjustable | Square | Brushed Gold | \$106.47 | | |
| | SD354-LB | ABS | 2" | Adjustable | Square | Luxe Bronze | \$106.47 | | |
| | SD22 | Brass | 2" | No-Caulk | Round | Stainless Steel | \$56.40 | | |
| | SD22-MBL | Brass | 2" | No-Caulk | Round | Matte Black | \$142.65 | | |
| | SD357-SS | Cast Iron | 2" | Adjustable | Round | Stainless Steel | \$67.71 | | |
| | SD357-BN | Cast Iron | 2" | Adjustable | Round | Brushed Nickel | \$102.93 | | |
| | SD357-CP | Cast Iron | 2" | Adjustable | Round | Chrome Plated | \$102.93 | | |
| | SD357-VB | Cast Iron | 2" | Adjustable | Round | Venetian Bronze | \$102.93 | | |
| | SD357-W | Cast Iron | 2" | Adjustable | Round | White | \$102.93 | | |
| | SD12-W | PVC | 2" | No-Caulk | Round | White | \$23.41 | | |
| | SD12 | PVC | 2" | No-Caulk | Round | Stainless Steel | \$26.64 | | |
| | SD12-MBL | PVC | 2" | No-Caulk | Round | Matte Black | \$93.51 | | |
| | SD313-SS | PVC | 2" | No-Caulk | Square | Stainless Steel | \$26.64 | | |
| | SD313-BN | PVC | 2" | No-Caulk | Square | Brushed Nickel | \$65.55 | | |
| | SD313-MBL | PVC | 2" | No-Caulk | Square | Matte Black | \$65.55 | | |
| | SD5135-BG | PVC | | Adjustable | Round | Brushed Gold | \$93.04 | | |
| | SD5135 | PVC | 2" | Adjustable | Round | Stainless Steel | \$15.68 | | |
| | SD5135-BN | PVC | 2" | Adjustable | Round | Brushed Nickel | \$65.47 | | |
| | SD5135-CP | PVC | 2" | Adjustable | Round | Chrome Plated | \$65.47 | | |
| d handle | SD5135-VB | PVC | 2" | Adjustable | Round | Venetian Bronze | \$65.47 | | |
| | SD5135-W | PVC | 2" | Adjustable | Round | White | \$65.47 | | |
| | SD5135-LB | PVC | 2" | Adjustable | Round | Luxe Bronze | \$93.04 | | |
| | SD5135-MBL | PVC | 2" | Adjustable | Round | Matte Black | \$103.90 | | |
| | SD355-SS | PVC | 2" | Adjustable | Square | Stainless Steel | \$17.04 | | |
| 1:333 | SD355-BN | PVC | 2" | Adjustable | Square | Brushed Nickel | \$67.78 | | |
| | SD355-MBL | PVC | 2" | Adjustable | Square | Matte Black | \$67.78 | | |
| | SD355-BG | PVC | 2" | Adjustable | Square | Brushed Gold | \$106.47 | | |
| | SD355-LB | PVC | 2" | Adjustable | Square | Luxe Bronze | \$106.47 | | |



Effective April 1, 2025

Section 03 - FLOOR & SHOWER DRAINS

| | PART# | MATERIAL | SIZE | TYPE | ТОР | FINISH | LIST PRICE |
|--------------|----------------|------------|------|------------|--------|-----------------|---------------|
| Testable Sho | wer Drains for | Molded Bas | ses | | | | |
| | SD35T-SS | ABS | 2" | Adjustable | Round | Stainless Steel | \$26.58 |
| | SD35T-BN | ABS | 2" | Adjustable | Round | Brushed Nickel | \$68.05 |
| | SD35T-CP | ABS | 2" | Adjustable | Round | Chrome Plated | \$68.05 |
| | SD35T-VB | ABS | 2" | Adjustable | Round | Venetian Bronze | \$68.05 |
| A THE | SD35T-W | ABS | 2" | Adjustable | Round | White | \$68.05 |
| | SD5135T-SS | PVC | 2" | Adjustable | Round | Stainless Steel | \$23.64 |
| | SD5135T-BN | PVC | 2" | Adjustable | Round | Brushed Nickel | \$68.05 |
| | SD5135T-CP | PVC | 2" | Adjustable | Round | Chrome Plated | \$68.05 |
| | SD5135T-VB | PVC | 2" | Adjustable | Round | Venetian Bronze | \$68.05 |
| THE RESERVE | SD5135T-W | PVC | 2" | Adjustable | Round | White | \$68.05 |
| | SD5135T-MBL | PVC | 2" | Adjustable | Round | Matte Black | \$93.04 |
| | SD355T-SS | PVC | 2" | Adjustable | Square | Stainless Steel | \$26.57 |
| | SD355T-BG | PVC | 2" | Adjustable | Square | Brushed Gold | \$68.05 |
| | SD355T-LB | PVC | 2" | Adjustable | Square | Luxe Bronze | \$68.05 |
| | SD355T-MBL | PVC | 2" | Adjustable | Square | Matte Black | \$68.05 |



| | PART# | MATERIAL | SIZE | TYPE | ТОР | FINISH | LIST PRICE | | |
|-------------------------------------|-------------|-----------|--------|------------|--------|-----------------|---------------|--|--|
| Shower Drains for Tile Shower Bases | | | | | | | | | |
| | SD45 | ABS | 2" | Adjustable | Round | Stainless Steel | \$32.30 | | |
| | SD45-BN | ABS | 2" | Adjustable | Round | Brushed Nickel | \$94.14 | | |
| | SD45-MBL | ABS | 2" | Adjustable | Round | Matte Black | \$94.14 | | |
| | SD45-VB | ABS | 2" | Adjustable | Round | Venetian Bronze | \$94.14 | | |
| | | | | | _ | | | | |
| | SDS44-LT | ABS | 2" | Adjustable | Square | Less Trim | \$38.25 | | |
| (9) | SDS44 | ABS | 2" | Adjustable | Square | Stainless Steel | \$41.13 | | |
| | SDS44-BN | ABS | 2" | Adjustable | Square | Brushed Nickel | \$102.98 | | |
| | SDS44-MBL | ABS | 2" | Adjustable | Square | Matte Black | \$102.98 | | |
| | SDS44-VB | ABS | 2" | Adjustable | Square | Venetian Bronze | \$102.98 | | |
| | SD457-SS | Cast Iron | 2" | Adjustable | Round | Stainless Steel | \$73.36 | | |
| | SD457-BN | Cast Iron | 2" | Adjustable | Round | Brushed Nickel | \$117.40 | | |
| | SD457-CP | Cast Iron | 2" | Adjustable | Round | Chrome Plated | \$117.40 | | |
| | SD457-VB | Cast Iron | 2" | Adjustable | Round | Venetian Bronze | \$117.40 | | |
| | SD447-SS | Cast Iron | 2" | Adjustable | Square | Stainless Steel | \$73.36 | | |
| | SD447-BN | Cast Iron | 2" | Adjustable | Square | Brushed Nickel | \$117.40 | | |
| | SD447-VB | Cast Iron | 2" | Adjustable | Square | Venetian Bronze | \$117.40 | | |
| \$\$\$\$\$ \\ | SD456-SS | Cast Iron | 1-1/2" | Adjustable | Round | Stainless Steel | \$73.36 | | |
| | SD456-BN | Cast Iron | 1-1/2" | Adjustable | Round | Brushed Nickel | \$117.40 | | |
| | SD456-CP | Cast Iron | 1-1/2" | Adjustable | Round | Chrome Plated | \$117.40 | | |
| | SD456-VB | Cast Iron | 1-1/2" | Adjustable | Round | Venetian Bronze | \$117.40 | | |
| | SD446-SS | Cast Iron | 1-1/2" | Adjustable | Square | Stainless Steel | \$73.36 | | |
| | SD446-BN | Cast Iron | 1-1/2" | Adjustable | Square | Brushed Nickel | \$117.40 | | |
| | SD446-VB | Cast Iron | 1-1/2" | Adjustable | Square | Venetian Bronze | \$117.40 | | |
| | SD5145 | PVC | 2" | Adjustable | Round | Stainless Steel | \$32.91 | | |
| | SD5145-BN | PVC | 2" | Adjustable | Round | Brushed Nickel | \$94.14 | | |
| | SD5145-CP | PVC | 2" | Adjustable | Round | Chrome Plated | \$94.14 | | |
| MI TO THE | SD5145-MBL | PVC | 2" | Adjustable | Round | Matte Black | \$94.14 | | |
| | SD5145-VB | PVC | 2" | Adjustable | Round | Venetian Bronze | \$94.14 | | |
| | SD5145-W | PVC | 2" | Adjustable | Round | White | \$94.14 | | |
| | SDS5144 | PVC | 2" | Adjustable | Square | Stainless Steel | \$41.81 | | |
| 4 | SDS5144-BN | PVC | 2" | Adjustable | Square | Brushed Nickel | \$102.98 | | |
| | SDS5144-MBL | PVC | 2" | Adjustable | Square | Matte Black | \$102.98 | | |
| | SDS5144-VB | PVC | 2" | Adjustable | Square | Venetian Bronze | \$102.98 | | |





| | PART # | MATERIAL | SIZE | TYPE | ТОР | FINISH | LIST PRICE |
|--------------|-----------------|--------------|---------|------------|--------|-----------------|---------------|
| Testable Sho | ower Drains for | Tile Showe | r Bases | ; | | | |
| 660 | SD45T-SS | ABS | 2" | Adjustable | Round | Stainless Steel | \$41.13 |
| | SD45T-BN | ABS | 2" | Adjustable | Round | Brushed Nickel | \$96.95 |
| | SD45T-MBL | ABS | 2" | Adjustable | Round | Matte Black | \$96.95 |
| | SD45T-VB | ABS | 2" | Adjustable | Round | Venetian Bronze | \$96.95 |
| | SD45T-W | ABS | 2" | Adjustable | Round | White | \$96.95 |
| | SD44T-SS | ABS | 2" | Adjustable | Square | Stainless Steel | \$41.13 |
| | SD5145T-SS | PVC | 2" | Adjustable | Round | Stainless Steel | \$41.13 |
| | SD5145T-BG | PVC | 2" | Adjustable | Round | Brushed Gold | \$96.95 |
| | SD5145T-BN | PVC | 2" | Adjustable | Round | Brushed Nickel | \$96.95 |
| | SD5145T-LB | PVC | 2" | Adjustable | Round | Luxe Bronze | \$96.95 |
| | SD5145T-MBL | PVC | 2" | Adjustable | Round | Matte Black | \$96.95 |
| | SD5145T-VB | PVC | 2" | Adjustable | Round | Venetian Bronze | \$96.95 |
| | SD5145T-W | PVC | 2" | Adjustable | Round | White | \$96.95 |
| | SD5144T-SS | PVC | 2" | Adjustable | Square | Stainless Steel | \$41.13 |
| | SD5144T-BG | PVC | 2" | Adjustable | Square | Brushed Gold | \$96.95 |
| | SD5144T-BN | PVC | 2" | Adjustable | Square | Brushed Nickel | \$96.95 |
| | SD5144T-LB | PVC | 2" | Adjustable | Square | Luxe Bronze | \$96.95 |
| | SD5144T-MBL | PVC | 2" | Adjustable | Square | Matte Black | \$96.95 |
| | SD5144T-VB | PVC | 2" | Adjustable | Square | Venetian Bronze | \$96.95 |
| | SD5144T-W | PVC | 2" | Adjustable | Square | White | \$96.95 |
| Side Dischar | rge Shower Dra | ins for Molo | led Sho | wer Bases | | | |
| 0000 | SD353-SS | ABS | 2" | Adjustable | Round | Stainless Steel | \$93.56 |
| | SD353-BN | ABS | 2" | Adjustable | Round | Brushed Nickel | \$133.98 |
| | SD353-MBL | ABS | 2" | Adjustable | Round | Matte Black | \$133.98 |
| | SD353-VB | ABS | 2" | Adjustable | Round | Venetian Bronze | \$133.98 |
| | SD353-W | ABS | 2" | Adjustable | Round | White | \$133.98 |
| | SD370-SS | Brass | 1-1/2" | Adjustable | Round | Stainless Steel | \$254.35 |
| | SD370-BN | Brass | 1-1/2" | Adjustable | Round | Brushed Nickel | \$310.99 |
| | SD370-MBL | Brass | 1-1/2" | Adjustable | Round | Matte Black | \$310.99 |
| | SD370-VB | Brass | 1-1/2" | Adjustable | Round | Venetian Bronze | \$326.55 |
| | SD372-SS | Brass | 2" | Adjustable | Round | Stainless Steel | \$276.56 |
| | SD372-BN | Brass | 2" | Adjustable | Round | Brushed Nickel | \$326.55 |
| | SD372-MBL | Brass | 2" | Adjustable | Round | Matte Black | \$326.55 |
| | SD372-VB | Brass | 2" | Adjustable | Round | Venetian Bronze | \$326.55 |
| 2000 | SD352-SS | PVC | 2" | Adjustable | Round | Stainless Steel | \$93.56 |
| | SD352-BN | PVC | 2" | Adjustable | Round | Brushed Nickel | \$133.98 |
| | SD352-MBL | PVC | 2" | Adjustable | Round | Matte Black | \$133.98 |
| | SD352-VB | PVC | 2" | Adjustable | Round | Venetian Bronze | \$133.98 |
| | SD352-W | PVC | 2" | Adjustable | Round | White | \$133.98 |



| | PART# | MATERIAL | SIZE | TYPE | ТОР | FINISH | LIST PRICE | |
|--|-----------|----------|--------|------------|--------|-----------------|---------------|--|
| Side Discharge Shower Drains for Tile Shower Bases | | | | | | | | |
| | SD470-SS | Brass | 1-1/2" | Adjustable | Round | Stainless Steel | \$298.66 | |
| | SD470-BN | Brass | 1-1/2" | Adjustable | Round | Brushed Nickel | \$337.73 | |
| | SD470-MBL | Brass | 1-1/2" | Adjustable | Round | Matte Black | \$337.73 | |
| | SD480-SS | Brass | 1-1/2" | Adjustable | Square | Stainless Steel | \$298.66 | |
| | SD480-BN | Brass | 1-1/2" | Adjustable | Square | Brushed Nickel | \$337.73 | |
| | SD480-MBL | Brass | 1-1/2" | Adjustable | Square | Matte Black | \$337.73 | |
| | SD472-SS | Brass | 2" | Adjustable | Round | Stainless Steel | \$298.66 | |
| | SD472-BN | Brass | 2" | Adjustable | Round | Brushed Nickel | \$337.73 | |
| | SD472-MBL | Brass | 2" | Adjustable | Round | Matte Black | \$337.73 | |
| | SD482-SS | Brass | 2" | Adjustable | Square | Stainless Steel | \$298.66 | |
| | SD482-BN | Brass | 2" | Adjustable | Square | Brushed Nickel | \$337.73 | |
| | SD482-MBL | Brass | 2" | Adjustable | Square | Matte Black | \$337.73 | |

| | PART # | DESCRIPTION | LIST PRICE |
|-------------|-------------|--------------------------------|---------------|
| Parts (Show | er Drains) | | |
| | SD-1/2 | SHOWER DRAIN GRATE & SCREWS | \$9.44 |
| | SD-1/2-VB | SHOWER DRAIN GRATE & SCREWS | \$107.12 |
| | SD12-1 | SHOWER DRAIN GRATE | \$7.29 |
| | SD20-1 | SHOWER DRAIN GRATE | \$6.40 |
| | SD20-1W | SHOWER DRAIN GRATE WHITE | \$2.83 |
| | SD35-1 | SHOWER DRAIN GRATE | \$8.69 |
| | SD35-1/2BN | SHOWER DRAIN GRATE & SCREWS | \$47.94 |
| | SD35-1/2MBL | SHOWER DRAIN GRATE & SCREWS | \$47.94 |
| | SD45-1 | SHOWER DRAIN GRATE | \$17.36 |
| | SDS-1 | SHOWER DRAIN SNAP GRATE SQUARE | \$9.70 |
| | SDS-1BN | SHOWER DRAIN SNAP GRATE SQUARE | \$69.10 |
| | SDS-1MBL | SHOWER DRAIN SNAP GRATE SQUARE | \$69.10 |
| | SDS-1VB | SHOWER DRAIN SNAP GRATE SQUARE | \$69.10 |





| | PART # | MATERIAL | SIZE | ТОР | Descrption | LIST PRICE |
|-----------------|------------------|-----------|----------|--------|-----------------|---------------|
| Floor Drains | | | | | | |
| | FD 2/3 | ABS | 2" OR 3" | Grate | Stainless Steel | \$19.98 |
| (C. 30) | FD 3/CO ST | ABS | 3" | Closed | Steel | \$22.19 |
| | FD 3/CO | ABS | 3" | Closed | Iron | \$29.32 |
| | FD 3 | ABS | 3" | Grate | Iron | \$29.32 |
| | FD 3/4 | ABS | 3" OR 4" | Grate | Stainless Steel | \$23.96 |
| | FD 4/CO ST | ABS | 4" | Closed | Steel | \$27.20 |
| | FD 4/CO | ABS | 4" | Closed | Iron | \$31.93 |
| Samuel Control | FD 4 ST | ABS | 4" | Grate | Steel | \$25.40 |
| | FD 4 | ABS | 4" | Grate | Iron | \$31.93 |
| Wood Deck Drain | s Less Trap Seal | Primer | | | | |
| | WDD45-LP | ABS | 2" | Round | Stainless Steel | \$77.96 |
| | WDDS44-LP | ABS | 2" | Square | Stainless Steel | \$77.96 |
| Wood Deck Drain | s w/Trap Seal Pr | imer | | | | |
| | WDD45 | ABS | 2" | Round | Stainless Steel | \$88.58 |
| | WDDS44 | ABS | 2" | Square | Stainless Steel | \$88.58 |
| | WDD5145 | PVC | 2" | Round | Stainless Steel | \$88.58 |
| | WDDS5144 | PVC | 2" | Square | Stainless Steel | \$88.58 |
| | WD457-SS | Cast Iron | 2" | Round | Stainless Steel | \$214.30 |
| | WD447-SS | Cast Iron | 2" | Square | Stainless Steel | \$214.30 |

Finally, a Bath Waste that won't waste your time.

Introducing the 2-in-1 Total 1[™] Bath Waste system with Offset & Direct waste configurations in one bag and no wasted parts!

Why carry two bath waste kits when one does it all? Our 2-in-1 design covers both key configurations, saving you space, time, and money. One kit, every job, zero hassle.

and done.





Visit our YouTube Channel to watch the video









US04-25LPG

Effective April 1, 2025

Section 04 - TOTAL 1 WASTE & OVERFLOW - ABS

Clicker® Closure

1 Kit = 2 Configurations (Offset or Direct Drain)

| Bell | Square | Round | FINISH | TUB DEPTH | LIST PRICE |
|------|--------|-------|--------|--------------|---------------|
| | | | | | |

ABS T1 Bath Wastes w/Clicker® Closure - Complete (With Pipe, Fittings and Trim)



| , and the second | | | | | | | |
|--|------------|------------|----|-----|---------|--|--|
| 6060Q-CP | 6061Q-CP | 6062Q-CP | CP | 16" | \$55.90 | | |
| 6060Q-20CP | 6061Q-20CP | 6062Q-20CP | CP | 20" | \$66.57 | | |

ABS T1 Bath Wastes w/Clicker® Closure - Full Kit (Less Pipe, With Tee) 6060QK-CP 6061QK-CP 6062QK-CP CP \$49.59



ABS T1 Testable Bath Wastes w/Clicker® Closure - Complete (With Pipe, Fittings and Trim) NA NA 7062TDQ-CP CP 16" \$



| NA | NA | 7062TDQ-CP | CP | 16" | \$63.76 |
|----|----|---------------|-----|-----|----------|
| NA | NA | 7062TDQ-BN | BN | 16" | \$70.86 |
| NA | NA | 7062TDQ-MBL | MBL | 16" | \$114.37 |
| NA | NA | 7062TDQ-W | W | 16" | \$114.37 |
| NA | NA | 7062TDQ-20CP | CP | 20" | \$69.89 |
| NA | NA | 7062TDQ-20BN | BN | 20" | \$77.00 |
| NA | NA | 7062TDQ-20MBL | MBL | 20" | \$120.51 |
| NA | NA | 7062TDQ-20W | W | 20" | \$120.51 |

US04-25LPG Effective April 1, 2025 Section 04 - TOTAL 1 WASTE & OVERFLOW - ABS Lift & Turn Closure





1 Kit = 2 Configurations (Offset or Direct Drain)

| Bell | Square | Round | FINISH | TUB DEPTH | LIST PRICE |
|------|--------|-------|--------|--------------|---------------|
| | | | | | |

| ABS T1 Bath Wastes w/Lift & Turn Closure - Full Kit (Less Pipe, With Tee) | | | | | | | | | |
|---|-----------|-----------|-----------|----|---------|--|--|--|--|
| | 6060LK-CP | 6061LK-CP | 6062LK-CP | СР | \$56.27 | | | | |



| ABS T1 Bath Wastes w/Zinc Lift & Turn Closure - Full Kit (Less Pipe, With Tee) | | | | | | | | |
|--|---|--|------------|------------|------------|----|---------|--|
| | _ | | 6060LZK-CP | 6061LZK-CP | 6062LZK-CP | CP | \$43.65 | |
| | | | | | | | | |
| | | | | | | | | |





US04-25LPG
Effective April 1, 2025
Section 04 - TOTAL 1
WASTE & OVERFLOW - ABS
Plug & Chain Closure

\$55.07

1 Kit = 2 Configurations (Offset or Direct Drain)

| Bell | Square | Round | FINISH | TUB DEPTH | LIST PRICE |
|------|--------|-------|--------|--------------|---------------|
| | | | | | |

ABS T1 Bath Wastes w/Plug & Chain Closure - Complete (With Pipe, Fittings and Trim) 6060CS-CP 6061CS-CP 6062CS-CP CP 16"



| 000000 | | | | | 700.01 |
|-------------|-------------|-------------|----|-----|---------|
| 6060CS-20CP | 6061CS-20CP | 6062CS-20CP | СР | 20" | \$57.00 |
| | | | | | |
| | | | | | |

ABS T1 Bath Wastes w/Plug & Chain Closure - Full Kit (Less Pipe, With Tee) 6060CSK-CP 6061CSK-CP 6062CSK-CP CP \$45.72



US04-25LPG Effective April 1, 2025 Section 04 - TOTAL 1 WASTE & OVERFLOW - ABS Tip-Toe Closure





1 Kit = 2 Configurations (Offset or Direct Drain)

| Bell | Square | Round | FINISH | TUB DEPTH | LIST PRICE |
|------|--------|--|--------|--------------|---------------|
| | | and the same of th | | | |

ABS T1 Bath Wastes w/Tip-Toe Closure - Complete (With Pipe, Fittings and Trim)



| 6060TIP-CP | 6061TIP-CP | 6062TIP-CP | CP | 16" | \$64.00 |
|--------------|--------------|--------------|----|-----|---------|
| 6060TIP-20CP | 6061TIP-20CP | 6062TIP-20CP | CP | 20" | \$72.66 |

ABS T1 Bath Wastes w/Tip-Toe Closure - Full Kit (Less Pipe, With Tee) 6060TIPK-CP 6061TIPK-CP 6062TIPK-CP CP \$55.06









US04-25LPG Effective April 1, 2025

Section 04 - TOTAL 1

WASTE & OVERFLOW - PVC

Clicker® Closure

1 Kit = 2 Configurations (Offset or Direct Drain)

| Bell | Square | Round | FINISH | TUB DEPTH | LIST PRICE |
|------|--------|-------|--------|--------------|---------------|
| | | | | | |

PVC T1 Bath Wastes w/Clicker® Closure - Complete (With Pipe, Fittings and Trim)



| 5160Q-CP | 5161Q-CP | 5162Q-CP | CP | 16" | \$55.90 |
|------------|------------|------------|----|-----|---------|
| 5160Q-20CP | 5161Q-20CP | 5162Q-20CP | СР | 20" | \$66.57 |

PVC T1 Bath Wastes w/Clicker® Closure - Full Kit (Less Pipe, With Tee) 5160QK-CP 5161QK-CP 5162QK-CP CP \$49.59



PVC T1 Testable Bath Wastes w/Clicker® Closure - Complete (With Pipe, Fittings and Trim)



| NA | NA | 5132TDQ-BN | BN | 16" | \$63.76 |
|----|----|---------------|-----|-----|----------|
| NA | NA | 5132TDQ-CP | CP | 16" | \$63.76 |
| NA | NA | 5132TDQ-MBL | MBL | 16" | \$114.37 |
| NA | NA | 5132TDQ-W | W | 16" | \$114.37 |
| NA | NA | 5132TDQ-20CP | CP | 20" | \$69.89 |
| NA | NA | 5132TDQ-20BN | BN | 20" | \$77.00 |
| NA | NA | 5132TDQ-20MBL | MBL | 20" | \$120.51 |
| NA | NA | 5132TDQ-20W | W | 20" | \$120.51 |

US04-25LPG Effective April 1, 2025 Section 04 - TOTAL 1 WASTE & OVERFLOW - PVC Lift & Turn Closure





1 Kit = 2 Configurations (Offset or Direct Drain)

| Bell | Square | Round | FINISH | TUB DEPTH | LIST PRICE |
|------|--------|-------|--------|--------------|---------------|
| | | | | | |

PVC T1 Bath Wastes w/Lift & Turn Closure - Complete (With Pipe, Fittings and Trim)



 5160L-CP
 5161L-CP
 5162L-CP
 CP
 16"
 \$70.71

 5160L-20CP
 5161L-20CP
 5162L-20CP
 CP
 20"
 \$73.23

| PVC T1 Bath Wastes w/Lift & Turn Closure - Full Kit (Less Pipe, With Tee) | | | | | | | |
|---|-----------|------------|------------|----|--|---------|--|
| | 5160LK-CP | 51611 K-CP | 5162I K-CP | CP | | \$56.27 | |





| PVC T1 Bath Wastes w/Zinc Lift & Turn Closure - Full Kit (Less Pipe, With Tee) | | | | | | |
|--|------------|------------|------------|----|---------|--|
| | 5160LZK-CP | 5161LZK-CP | 5162LZK-CP | СР | \$43.65 | |









US04-25LPG
Effective April 1, 2025
Section 04 - TOTAL 1
WASTE & OVERFLOW - PVC
Plug & Chain Closure

1 Kit = 2 Configurations (Offset or Direct Drain)

| Bell | Square | Round | FINISH | TUB DEPTH | LIST PRICE |
|------|--------|-------|--------|--------------|---------------|
| | | | | | |

PVC T1 Bath Wastes w/Plug & Chain Closure - Complete (With Pipe, Fittings and Trim)



| 5160CS-CP | 5161CS-CP | 5162CS-CP | CP | 16" | \$55.07 |
|-------------|-------------|-------------|----|-----|---------|
| 5160CS-20CP | 5161CS-20CP | 5162CS-20CP | СР | 20" | \$57.00 |
| | | | | | |

PVC T1 Bath Wastes w/Plug & Chain Closure - Full Kit (Less Pipe, With Tee) 5160CSK-CP 5161CSK-CP 5162CSK-CP CP \$45.72



US04-25LPG Effective April 1, 2025 Section 04 - TOTAL 1 WASTE & OVERFLOW - PVC Tip-Toe Closure





1 Kit = 2 Configurations (Offset or Direct Drain)

| Bell | Square | Round | FINISH | TUB DEPTH | LIST PRICE |
|------|--------|-------|--------|--------------|---------------|
| | | | | | |

PVC T1 Bath Wastes w/Tip-Toe Closure - Complete (With Pipe, Fittings and Trim)



| • | • | • / | | • | |
|--------------|--------------|--------------|----|-----|---------|
| 5160TIP-CP | 5161TIP-CP | 5162TIP-CP | CP | 16" | \$64.00 |
| 5160TIP-20CP | 5161TIP-20CP | 5162TIP-20CP | СР | 20" | \$72.66 |

| PVC T1 Bath Wastes w/Tip-Toe Closure - Full Kit (Less Pipe, With Tee) | | | | | | | |
|---|-------------|-------------|-------------|----|--|---------|--|
| | 5160TIPK-CP | 5161TIPK-CP | 5162TIPK-CP | CP | | \$55.06 | |





US04-25LPG
Effective April 1, 2025
Section 04 - TOTAL 1
WASTE & OVERFLOW - ABS
Standard & Testable Bath Waste
Rough-in and Trim Program

1 Kit = 2 Configurations (Offset or Direct Drain)

Bath Waste Rough-in and Trim program - Rough-ins (Trim Kit required)

| | PART # | KIT TYPE | TUB DEPTH | LIST PRICE |
|--------------------|-------------------|------------------------|--------------|---------------|
| ABS T1 Bath Wastes | Standard Rough-in | | | |
| | 6060RI-K | Full Kit - (Less Pipe) | | \$28.36 |
| | 6060RI-16 | Complete - (With Pipe) | 16" | \$44.24 |
| | 6060RI-20 | Complete - (With Pipe) | 20" | \$50.12 |





| 7060TDRI-K | Full Kit - (Less Pipe) | | \$38.89 |
|-------------|------------------------|-----|---------|
| 7060TDRI-16 | Complete - (With Pipe) | 16" | \$45.67 |
| 7060TDRI-20 | Complete - (With Pipe) | 20" | \$51.81 |

| ABS T1 Bath Wastes Testable Rough-in with 3/4" Condensate Connector | | | | | | |
|---|-------------|------------------------|-----|---------|--|--|
| | 7065TDRI-K | Full Kit - (Less Pipe) | | \$39.05 | | |
| | 7065TDRI-16 | Complete - (With Pipe) | 16" | \$48.57 | | |
| | 7065TDRI-20 | Complete - (With Pipe) | 20" | \$53.44 | | |

Effective April 1, 2025

Section 04 - TOTAL 1

WASTE & OVERFLOW - PVC

Standard & Testable Bath Waste

Rough-in and Trim Program



1 Kit = 2 Configurations (Offset or Direct Drain)

Bath Waste Rough-in and Trim program - Rough-ins (Trim Kit required)

| | PART # | KIT TYPE | TUB DEPTH | LIST PRICE |
|--------------------|-------------------|------------------------|--------------|---------------|
| PVC T1 Bath Wastes | Standard Rough-in | | | |
| | 5131RI-K | Full Kit - (Less Pipe) | | \$28.37 |
| | 5131RI-16 | Complete - (With Pipe) | 16" | \$44.24 |
| | 5131RI-20 | Complete - (With Pipe) | 20" | \$50.12 |
| | | | | |





| 5131TDRI-K | Full Kit - (Less Pipe) | | \$38.89 |
|-------------|------------------------|-----|---------|
| 5131TDRI-16 | Complete - (With Pipe) | 16" | \$45.67 |
| 5131TDRI-20 | Complete - (With Pipe) | 20" | \$51.81 |

PVC T1 Bath Wastes Testable Rough-in with 3/4" Condensate Connector 5135TDRI-K Full Kit - (Less Pipe) \$39.05 5135TDRI-16 Complete - (With Pipe) 16" \$48.57 5135TDRI-20 Complete - (With Pipe) 20" \$53.44





Section 04 - TOTAL 1
WASTE & OVERFLOW - TRIM
Standard & Testable Bath Waste
Rough-in and Trim Program

US04-25LPG

1 Kit = 2 Configurations (Offset or Direct Drain)

| BELL | SQUARE | ROUND | FINISH | LIST PRICE |
|------|--------|-------|--------|---------------|
| | | | | |

Plastic Trim Kits for Bath Waste Rough-ins

| Clicker® Clos | Clicker® Closure with Plastic SLIDEON™ Faceplate | | | | | |
|---|--|------------|------------|---------------------|---------|--|
| | TR00Q-CP | TR01Q-CP | TR02Q-CP | Chrome Plated | \$18.08 | |
| | TR00Q-BCP | TR01Q-BCP | TR02Q-BCP | Brass Chrome Plated | \$25.19 | |
| | TR00Q-BN | TR01Q-BN | TR02Q-BN | Brushed Nickel | \$68.70 | |
| | TR00Q-MBL | TR01Q-MBL | TR02Q-MBL | Matte Black | \$68.70 | |
| | TR00Q-POLN | TR01Q-POLN | TR02Q-POLN | Polished Nickel | \$68.70 | |
| | TR00Q-VB | TR01Q-VB | TR02Q-VB | Venetian Bronze | \$68.70 | |
| | TR00Q-W | TR01Q-W | TR02Q-W | White | \$68.70 | |
| Lift & Turn Cl | Lift & Turn Closure with Plastic SLIDEON™ Faceplate | | | | | |
| | TR00LZ-CP | TR01LZ-CP | TR02LZ-CP | Chrome Plated | \$18.08 | |
| | TR00LZ-BN | TR01LZ-BN | TR02LZ-BN | Brushed Nickel | \$68.70 | |
| | TR00LZ-MBL | TR01LZ-MBL | TR02LZ-MBL | Matte Black | \$68.70 | |
| | TR00LZ-VB | TR01LZ-VB | TR02LZ-VB | Venetian Bronze | \$68.70 | |
| Plug & Chain | Plug & Chain Closure with Plastic SLIDEON™ Faceplate | | | | | |
| | TR00CS-CP | TR01CS-CP | TR02CS-CP | Chrome Plated | \$12.07 | |
| Tip-Toe Closure with Plastic SLIDEON™ Faceplate | | | | | | |
| | TR00TIP-CP | TR01TIP-CP | TR02TIP-CP | Chrome Plated | \$17.04 | |
| TWIRL™ Closure with Plastic SLIDEON™ Faceplate | | | | | | |
| | TR00T-CP | TR01T-CP | TR02T-CP | Chrome Plated | \$23.05 | |
| | | | | | | |

US04-25LPG Effective April 1, 2025 Section 04 - TOTAL 1 WASTE & OVERFLOW - TRIM Standard & Testable Bath Waste Rough-in and Trim Program



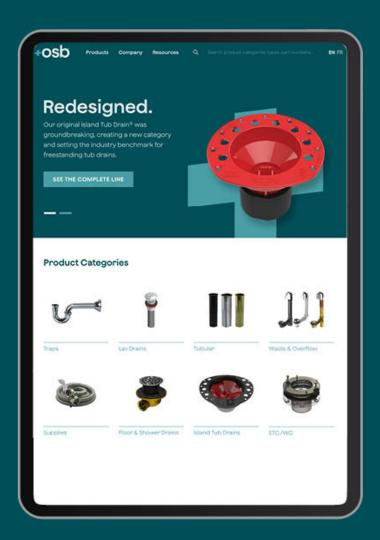
1 Kit = 2 Configurations (Offset or Direct Drain)

| BELL | SQUARE | ROUND | FINISH | LIST PRICE |
|------|--------|-------|--------|---------------|
| | | | | |

Brass Trim Kits for Bath Waste Rough-ins

| Clicker® Clos | Clicker® Closure with Brass SLIDEON™ Faceplate | | | | | |
|--|---|---------------|---------------|---------------------|----------|--|
| | TRB00Q-BCP | TRB01Q-BCP | TRB02Q-BCP | Brass Chrome Plated | \$131.38 | |
| | TRB00Q-BG | TRB01Q-BG | TRB02Q-BG | Brushed Gold | \$170.74 | |
| | TRB00Q-BN | TRB01Q-BN | TRB02Q-BN | Brushed Nickel | \$170.74 | |
| | TRB00Q-LB | N/A | TRB02Q-LB | Luxe Bronze | \$170.74 | |
| | TRB00Q-MBL | TRB01Q-MBL | TRB02Q-MBL | Matte Black | \$170.74 | |
| | TRB00Q-POLN | TRB01Q-POLN | TRB02Q-POLN | Polished Nickel | \$170.74 | |
| | TRB00Q-VB | TRB01Q-VB | TRB02Q-VB | Venetian Bronze | \$170.74 | |
| Clicker® Clos | Clicker® Closure with Brass SLIDEON™ Faceplate w/Strainer Cover | | | | | |
| | TRB00Q-BG-R | TRB01Q-BG-R | TRB02Q-BG-R | Brushed Gold | \$179.58 | |
| | TRB00Q-BN-R | TRB01Q-BN-R | TRB02Q-BN-R | Brushed Nickel | \$179.58 | |
| | TRB00Q-LB-R | N/A | TRB02Q-LB-R | Luxe Bronze | \$179.58 | |
| | TRB00Q-MBL-R | TRB01Q-MBL-R | TRB02Q-MBL-R | Matte Black | \$179.58 | |
| | TRB00Q-VB-R | TRB01Q-VB-R | TRB02Q-VB-R | Venetian Bronze | \$179.58 | |
| Lift & Turn C | Lift & Turn Closure with Brass SLIDEON™ Faceplate | | | | | |
| | TRB00LZ-BCP | TRB01LZ-BCP | TRB02LZ-BCP | Chrome Plated | \$131.38 | |
| | TRB00LZ-BN | TRB01LZ-BN | TRB02LZ-BN | Brushed Nickel | \$170.74 | |
| | TRB00LZ-MBL | TRB01LZ-MBL | TRB02LZ-MBL | Matte Black | \$170.74 | |
| | TRB00LZ-VB | TRB01LZ-VB | TRB02LZ-VB | Venetian Bronze | \$170.74 | |
| Lift & Turn Closure with Brass SLIDEON™ Faceplate w/Strainer Cover | | | | | | |
| | TRB00LZ-BN-R | TRB01LZ-BN-R | TRB02LZ-BN-R | Brushed Nickel | \$179.58 | |
| | TRB00LZ-MBL-R | TRB01LZ-MBL-R | TRB02LZ-MBL-R | Matte Black | \$179.58 | |
| | TRB00LZ-VB-R | TRB01LZ-VB-R | TRB02LZ-VB-R | Venetian Bronze | \$179.58 | |

New Logo? Check. New Look? Check. New Website? Double Check!



We're thrilled to announce the launch of our brand-new website! Designed with you in mind, our new platform is more content-rich and user-friendly than ever before. Here's what's new:

- High-resolution, downloadable product images
- Exploded product views & dimensional drawings
- Enhanced mobile-friendly design
- More comprehensive search function
- New competitive cross-reference tool

This is just the beginning! Our website will continue to evolve with new features and enhancements to improve your experience. Stay tuned for more updates, and thank you for being part of this exciting transition!

and done.



US04-25LPG

Effective April 1, 2025

Section 05 - WASTE & OVERFLOW - ABS Clicker® Closure





| Bell | Square | Round | FINISH | TUB DEPTH | LIST PRICE |
|------|--------|-------|--------|--------------|---------------|
| | | | | | |

| BS Offset | Bath Wastes w/o | Clicker® Closur | e - Complete (w | ith Pipe, Fittings, a | nd Trim |) |
|-----------|-----------------|-----------------|--------------------|-----------------------|---------|----------|
| | 6040Q-CP | 6041Q-CP | 6042Q-CP | Chrome Plated | 16" | \$54.32 |
| | 6040Q-BCP | 6041Q-BCP | 6042Q-BCP | Brass Chrome Plated | 16" | \$73.83 |
| | 6040Q-BN | 6041Q-BN | 6042Q-BN | Brushed Nickel | 16" | \$131.84 |
| | 6040Q-MBL | 6041Q-MBL | 6042Q-MBL | Matte Black | 16" | \$131.84 |
| | 6040Q-POLN | 6041Q-POLN | 6042Q-POLN | Polished Nickel | 16" | \$131.84 |
| | 6040Q-VB | 6041Q-VB | 6042Q-VB | Venetian Bronze | 16" | \$131.8 |
| III | 6040Q-W | 6041Q-W | 6042Q-W | White | 16" | \$131.84 |
| | 6040Q-BG | 6041Q-BG | 6042Q-BG | Brushed Gold | 16" | \$238.1 |
| * | 6040Q-LB | N/A | 6042Q-LB | Luxe Bronze | 16" | \$238.1 |
| | 6040Q-20CP | 6041Q-20CP | 6042Q-20CP | Chrome Plated | 20" | \$58.99 |
| | 6040Q-20BCP | 6041Q-20BCP | 6042Q-20BCP | Brass Chrome Plated | 20" | \$77.3 |
| | 6040Q-20BN | 6041Q-20BN | 6042Q-20BN | Brushed Nickel | 20" | \$136.5 |
| | 6040Q-20MBL | 6041Q-20MBL | 6042Q-20MBL | Matte Black | 20" | \$136.5 |
| | 6040Q-20POLN | 6041Q-20POLN | 6042Q-20POLN | Polished Nickel | 20" | \$136.5 |
| | 6040Q-20VB | 6041Q-20VB | 6042Q-20VB | Venetian Bronze | 20" | \$136.5 |
| | 6040Q-20W | 6041Q-20W | 6042Q-20W | White | 20" | \$136.5 |
| | 6040Q-20BG | 6041Q-20BG | 6042Q-20BG | Brushed Gold | 20" | \$256.2 |
| | 6040Q-20LB | N/A | 6042Q-20LB | Luxe Bronze | 20" | \$256.2 |
| BS Offset | Bath Wastes w/ | Clicker® Closur | e - Full Kit (Less | s Pipe, With Tee) | | |
| | 6040QK-CP | 6041QK-CP | 6042QK-CP | Chrome Plated | | \$40.69 |
| | 6040QK-BCP | 6041QK-BCP | 6042QK-BCP | Brass Chrome Plated | | \$56.9 |
| | 6040QK-BN | 6041QK-BN | 6042QK-BN | Brushed Nickel | | \$101.7 |
| | 6040QK-MBL | 6041QK-MBL | 6042QK-MBL | Matte Black | | \$101.7 |
| | 6040QK-POLN | 6041QK-POLN | 6042QK-POLN | Polished Nickel | | \$101.7 |
| | 6040QK-VB | 6041QK-VB | 6042QK-VB | Venetian Bronze | | \$101.7 |
| | 6040QK-W | 6041QK-W | 6042QK-W | White | | \$101.7 |
| | 6040QK-BG | 6041QK-BG | 6042QK-BG | Brushed Gold | | \$222.7 |
| | 6040QK-LB | N/A | 6042QK-LB | Luxe Bronze | | \$222.70 |

| ABS Offset Bath Wastes w/Clicker® Closure - Half Kit (Less Pipe, Less Tee) | | | | | | | | | |
|--|--------------|--------------|--------------|---------------------|----------|--|--|--|--|
| | 6040QHK-CP | 6041QHK-CP | 6042QHK-CP | Chrome Plated | \$37.68 | | | | |
| | 6040QHK-BCP | 6041QHK-BCP | 6042QHK-BCP | Brass Chrome Plated | \$52.73 | | | | |
| | 6040QHK-BN | 6041QHK-BN | 6042QHK-BN | Brushed Nickel | \$94.17 | | | | |
| | 6040QHK-MBL | 6041QHK-MBL | 6042QHK-MBL | Matte Black | \$94.17 | | | | |
| | 6040QHK-POLN | 6041QHK-POLN | 6042QHK-POLN | Polished Nickel | \$94.17 | | | | |
| | 6040QHK-VB | 6041QHK-VB | 6042QHK-VB | Venetian Bronze | \$94.17 | | | | |
| | 6040QHK-W | 6041QHK-W | 6042QHK-W | White | \$94.17 | | | | |
| | 6040QHK-BG | 6041QHK-BG | 6042QHK-BG | Brushed Gold | \$216.2° | | | | |
| | 6040QHK-LB | N/A | 6042QHK-LB | Luxe Bronze | \$216.2 | | | | |
| | | | | · | | | | | |



US04-25LPG Effective April 1, 2025 Section 05 - WASTE & OVERFLOW - ABS Clicker® Closure

| Bell | Square | Round | FINISH | TUB DEPTH | LIST PRICE |
|------|--------|-------|--------|--------------|---------------|
| 44 | | | | | |

| ADC Direct | t Both Wooten w/ | Clickow® Clockw | a Complete (w | ith Dina Eittings or | ad Trima | |
|-------------------|-------------------|-----------------|--------------------|------------------------|----------|----------|
| ABS DIrect | 1 | | | ith Pipe, Fittings, ar | | |
| | 64DQ-CP | 641DQ-CP | 642DQ-CP | Chrome Plated | 16" | \$55.90 |
| | 64DQ-BCP | 641DQ-BCP | 642DQ-BCP | Brass Chrome Plated | 16" | \$78.2 |
| | 64DQ-BN | 641DQ-BN | 642DQ-BN | Brushed Nickel | 16" | \$139.76 |
| | 64DQ-MBL | 641DQ-MBL | 642DQ-MBL | Matte Black | 16" | \$139.7 |
| | 64DQ-POLN | 641DQ-POLN | 642DQ-POLN | Polished Nickel | 16" | \$139.7 |
| | 64DQ-VB | 641DQ-VB | 642DQ-VB | Venetian Bronze | 16" | \$139.7 |
| | 64DQ-W | 641DQ-W | 642DQ-W | White | 16" | \$139.7 |
| | 64DQ-BG | 641DQ-BG | 642DQ-BG | Brushed Gold | 16" | \$250.78 |
| | 64DQ-LB | N/A | 642DQ-LB | Luxe Bronze | 16" | \$250.7 |
| | 64DQ-20CP | 641DQ-20CP | 642DQ-20CP | Chrome Plated | 20" | \$61.6 |
| | 64DQ-20BCP | 641DQ-20BCP | 642DQ-20BCP | Brass Chrome Plated | 20" | \$80.6 |
| | 64DQ-20BN | 641DQ-20BN | 642DQ-20BN | Brushed Nickel | 20" | \$144.7 |
| | 64DQ-20MBL | 641DQ-20MBL | 642DQ-20MBL | Matte Black | 20" | \$144.7 |
| | 64DQ-20POLN | 641DQ-20POLN | 642DQ-20POLN | Polished Nickel | 20" | \$144.7 |
| | 64DQ-20VB | 641DQ-20VB | 642DQ-20VB | Venetian Bronze | 20" | \$144.7 |
| | 64DQ-20W | 641DQ-20W | 642DQ-20W | White | 20" | \$144.7 |
| | 64DQ-20BG | 641DQ-20BG | 642DQ-20BG | Brushed Gold | 20" | \$270.3 |
| | 64DQ-20LB | N/A | 642DQ-20LB | Luxe Bronze | 20" | \$270.3 |
| ABS Direct | t Bath Wastes w/0 | Clicker® Closur | e - Full Kit (Less | s Pipe, With Elbow) | | |
| | 64DQK-CP | 641DQK-CP | 642DQK-CP | Chrome Plated | | \$43.1 |
| | 64DQK-BCP | 641DQK-BCP | 642DQK-BCP | Brass Chrome Plated | | \$61.4 |
| | 64DQK-BN | 641DQK-BN | 642DQK-BN | Brushed Nickel | | \$107.8 |
| _ | 64DQK-MBL | 641DQK-MBL | 642DQK-MBL | Matte Black | | \$107.8 |
| | 64DQK-POLN | 641DQK-POLN | 642DQK-POLN | Polished Nickel | | \$107.8 |
| | 64DQK-VB | 641DQK-VB | 642DQK-VB | Venetian Bronze | | \$107.8 |
| | 64DQK-W | 641DQK-W | 642DQK-W | White | | \$107.8 |
| T. | 64DQK-BG | 641DQK-BG | 642DQK-BG | Brushed Gold | | \$233.8 |
| | 64DQK-LB | N/A | 642DQK-LB | Luxe Bronze | | \$233.88 |

| ABS Direct Bath Wastes w/Clicker® Closure - Half Kit (Less Pipe, Less Elbow) | | | | | | | | | |
|--|-------------|--------------|--------------|---------------------|----------|--|--|--|--|
| | 64DQHK-CP | 641DQHK-CP | 642DQHK-CP | Chrome Plated | \$39.92 | | | | |
| | 64DQHK-BCP | 641DQHK-BCP | 642DQHK-BCP | Brass Chrome Plated | \$55.90 | | | | |
| | 64DQHK-BN | 641DQHK-BN | 642DQHK-BN | Brushed Nickel | \$99.83 | | | | |
| | 64DQHK-MBL | 641DQHK-MBL | 642DQHK-MBL | Matte Black | \$99.83 | | | | |
| | 64DQHK-POLN | 641DQHK-POLN | 642DQHK-POLN | Polished Nickel | \$99.83 | | | | |
| | 64DQHK-VB | 641DQHK-VB | 642DQHK-VB | Venetian Bronze | \$99.83 | | | | |
| | 64DQHK-W | 641DQHK-W | 642DQHK-W | White | \$99.83 | | | | |
| | 64DQHK-BG | 641DQHK-BG | 642DQHK-BG | Brushed Gold | \$224.13 | | | | |
| | 64DQHK-LB | N/A | 642DQHK-LB | Luxe Bronze | \$224.13 | | | | |

US04-25LPG Effective April 1, 2025 Section 05 - WASTE & OVERFLOW - ABS Lift & Turn Closure





| Bell | Square | Round | FINISH | TUB DEPTH | LIST PRICE |
|------|--------|-------|--------|--------------|---------------|
| | | | | | |

| ABS Offset | ABS Offset Bath Wastes w/Lift & Turn Closure - Complete (with Pipe, Fittings, and Trim) | | | | | | | | |
|------------|---|------------|------------|-----------------|-----|----------|--|--|--|
| | 6040L-CP | 6041L-CP | 6042L-CP | Chrome Plated | 16" | \$66.74 | | | |
| | 6040L-BN | 6041L-BN | 6042L-BN | Brushed Nickel | 16" | \$166.78 | | | |
| | 6040L-VB | 6041L-VB | 6042L-VB | Venetian Bronze | 16" | \$166.78 | | | |
| | 6040L-W | 6041L-W | 6042L-W | White | 16" | \$200.13 | | | |
| | 6040L-20CP | 6041L-20CP | 6042L-20CP | Chrome Plated | 20" | \$69.09 | | | |
| | 6040L-20BN | 6041L-20BN | 6042L-20BN | Brushed Nickel | 20" | \$172.74 | | | |
| | 6040L-20VB | 6041L-20VB | 6042L-20VB | Venetian Bronze | 20" | \$172.74 | | | |
| | 6040L-20W | 6041L-20W | 6042L-20W | White | 20" | \$207.30 | | | |
| | | | | | | | | | |

| ABS Offset | ABS Offset Bath Wastes w/Lift & Turn Closure - Full Kit (Less Pipe, With Tee) | | | | | | | | | |
|------------|---|-----------|-----------|-----------------|----------|--|--|--|--|--|
| | 6040LK-CP | 6041LK-CP | 6042LK-CP | Chrome Plated | \$51.47 | | | | | |
| | 6040LK-BN | 6041LK-BN | 6042LK-BN | Brushed Nickel | \$128.68 | | | | | |
| | 6040LK-VB | 6041LK-VB | 6042LK-VB | Venetian Bronze | \$128.68 | | | | | |
| | 6040LK-W | 6041LK-W | 6042LK-W | White | \$176.95 | | | | | |



| ABS Offset | ABS Offset Bath Wastes w/Lift & Turn Closure - Half Kit (Less Pipe, Less Tee) | | | | | | | | |
|------------|---|--------------|--------------|-----------------|----------|--|--|--|--|
| | 6040LHK-CP | 6041LHK-CP | 6042LHK-CP | Chrome Plated | \$47.64 | | | | |
| | 6040LHK-BN | 6041LHK-BN | 6042LHK-BN | Brushed Nickel | \$119.13 | | | | |
| | 6040LHK-POLN | 6041LHK-POLN | 6042LHK-POLN | Polished Nickel | \$119.13 | | | | |
| | 6040LHK-VB | 6041LHK-VB | 6042LHK-VB | Venetian Bronze | \$119.13 | | | | |
| | 6040LHK-W | 6041LHK-W | 6042LHK-W | White | \$166.79 | | | | |



| ABS Offset | ABS Offset Bath Wastes w/Zinc Lift & Turn Closure - Complete (with Pipe, Fittings, and Trim) | | | | | | | | |
|------------|--|------------------|------------------|---------------------|------|--|--|--|--|
| | 6040LZ-CP 6041LZ-CP 6042LZ-CP Chrome Plated 16" \$53.35 | | | | | | | | |
| | ABS Offset Bath Wastes w/Zinc Lift & Turn Closure - Full Kit (Less Pipe, With Tee) | | | | | | | | |
| ABS Offset | Bath Wastes w/z | Zinc Lift & Turn | Closure - Full K | it (Less Pipe, With | Tee) | | | | |



US04-25LPG Effective April 1, 2025 Section 05 - WASTE & OVERFLOW - ABS Lift & Turn Closure

| Bell | Square | Round | FINISH | TUB DEPTH | LIST PRICE |
|------|--------|-------|--------|--------------|---------------|
| | | d. | | | |

| ABS Direct Bath Wastes w/Lift & Turn Closure - Complete (with Pipe, Fittings, and Trim) | | | | | | | | | |
|---|-----------|------------|------------|-----------------|-----|----------|--|--|--|
| | 64DL-CP | 641DL-CP | 642DL-CP | Chrome Plated | 16" | \$70.71 | | | |
| | 64DL-BN | 641DL-BN | 642DL-BN | Brushed Nickel | 16" | \$171.80 | | | |
| | 64DL-VB | 641DL-VB | 642DL-VB | Venetian Bronze | 16" | \$171.80 | | | |
| | 64DL-W | 641DL-W | 642DL-W | White | 16" | \$205.16 | | | |
| | 64DL-20CP | 641DL-20CP | 642DL-20CP | Chrome Plated | 20" | \$73.23 | | | |
| | 64DL-20BN | 641DL-20BN | 642DL-20BN | Brushed Nickel | 20" | \$183.13 | | | |
| | 64DL-20VB | 641DL-20VB | 642DL-20VB | Venetian Bronze | 20" | \$183.13 | | | |
| | 64DL-20W | 641DL-20W | 642DL-20W | White | 20" | \$217.67 | | | |
| | | | | | | | | | |

| ABS Direct Bath Wastes w/Lift & Turn Closure - Full Kit (Less Pipe, With Elbow) | | | | | | | | | |
|---|----------|-----------|-----------|-----------------|----------|--|--|--|--|
| | 64DLK-CP | 641DLK-CP | 642DLK-CP | Chrome Plated | \$56.27 | | | | |
| | 64DLK-BN | 641DLK-BN | 642DLK-BN | Brushed Nickel | \$136.38 | | | | |
| | 64DLK-VB | 641DLK-VB | 642DLK-VB | Venetian Bronze | \$136.38 | | | | |
| | 64DLK-W | 641DLK-W | 642DLK-W | White | \$184.66 | | | | |



| ABS Direct Bath Wastes w/Lift & Turn Closure - Half Kit (Less Pipe, Less Elbow) | | | | | | | | | |
|---|-----------|------------|------------|-----------------|----------|--|--|--|--|
| | 64DLHK-CP | 641DLHK-CP | 642DLHK-CP | Chrome Plated | \$50.53 | | | | |
| | 64DLHK-BN | 641DLHK-BN | 642DLHK-BN | Brushed Nickel | \$126.28 | | | | |
| | 64DLHK-VB | 641DLHK-VB | 642DLHK-VB | Venetian Bronze | \$126.28 | | | | |
| | 64DLHK-W | 641DLHK-W | 642DLHK-W | White | \$173.93 | | | | |
| | | | | | | | | | |
| | | | | | | | | | |



| ABS Direct Bath Wastes w/Zinc Lift & Turn Closure - Full Kit (Less Pipe, With Elbow) | | | | | | | |
|--|-----------|------------|------------|---------------|---------|--|--|
| | 64DLZK-CP | 641DLZK-CP | 642DLZK-CP | Chrome Plated | \$43.65 | | |

US04-25LPG Effective April 1, 2025 Section 05 - WASTE & OVERFLOW - ABS Plug & Chain Closure





| Bell | Square | Round | FINISH | TUB DEPTH | LIST PRICE |
|------|--------|-------|--------|--------------|---------------|
| | | | | | |

ABS Offset Bath Wastes w/Plug & Chain Closure - Complete (with Pipe, Fittings, and Trim) 6040CS 6041CS 6042CS Chrome Plated 16" \$45.11 6040CS-20CP 6041CS-20CP 6042CS-20CP Chrome Plated 20" \$48.20



| ABS Offset | Bath Wastes w/F | Plug & Chain Cl | osure - Full Kit (| Less Pipe, With Tee) | |
|------------|-----------------|-----------------|--------------------|----------------------|---------|
| | 6040CSK | 6041CSK | 6042CSK | Chrome Plated | \$35.44 |
| | | | | | |



| ABS Offset | Bath Wastes w/I | Plug & Chain Cl | osure - Half Kit | (Less Pipe, Less Te | e) |
|------------|-----------------|-----------------|------------------|---------------------|---------|
| | 6040CSHK-CP | 6041CSHK-CP | 6042CSHK-CP | Chrome Plated | \$32.46 |





US04-25LPG Effective April 1, 2025 Section 05 - WASTE & OVERFLOW - ABS Plug & Chain Closure

| Bell | Square | Round | FINISH | TUB DEPTH | LIST PRICE |
|------|--------|-------|--------|--------------|---------------|
| | | | | | |





| | . J | | - (- 1) (| J - , | , |
|------------|-------------|-------------|---------------|--------------|---------|
| 64DCS | 641DCS | 642DCS | Chrome Plated | 16" | \$47.44 |
| 64DCS-20CP | 641DCS-20CP | 642DCS-20CP | Chrome Plated | 20" | \$50.44 |

| ABS Direct I | Bath Wastes w/F | Plug & Chain Cl | osure - Full Kit (| Less Pipe, With Ell | oow) |
|--------------|-----------------|-----------------|--------------------|---------------------|---------|
| | 64DCSK | 641DCSK | 642DCSK | Chrome Plated | \$37.55 |



| ABS Direct I | Bath Wastes w/F | Plug & Chain Clo | osure - Half Kit (| (Less Pipe, Less Elb | oow) |
|--------------|-----------------|------------------|--------------------|----------------------|---------|
| | 64DCSHK-CP | 641DCSHK-CP | 642DCSHK-CP | Chrome Plated | \$34.77 |



US04-25LPG Effective April 1, 2025 Section 05 - WASTE & OVERFLOW - ABS Push-Pull Closure





| Bell | Square | Round | FINISH | TUB DEPTH | LIST PRICE |
|------|--------|-------|--------|--------------|---------------|
| | | d. | | | |

ABS Offset Bath Wastes w/Push-Pull Closure - Complete (with Pipe, Fittings, and Trim) 6040PP-CP 6041PP-CP 6042PP-CP Chrome Plated 16" \$73.11 6040PP-20CP 6041PP-20CP 6042PP-20CP Chrome Plated 20" \$75.70



| ABS Offset I | Bath Wastes w/F | Push-Pull Closu | re - Full Kit (Les | ss Pipe, With Tee) | |
|--------------|-----------------|-----------------|--------------------|--------------------|---------|
| | 6040PPK-CP | 6041PPK-CP | 6042PPK-CP | Chrome Plated | \$56.40 |



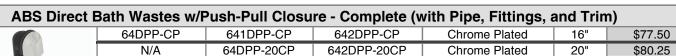
| ABS Offset Bath Wastes w/Push-Pull Closure - Half Kit (Less Pipe, Less Tee) | | | | | | | |
|---|-------------|-------------|-------------|---------------|---------|--|--|
| | 6040PPHK-CP | 6041PPHK-CP | 6042PPHK-CP | Chrome Plated | \$50.80 | | |





US04-25LPG Effective April 1, 2025 Section 05 - WASTE & OVERFLOW - ABS Push-Pull Closure

| Bell | Square | Round | FINISH | TUB DEPTH | LIST PRICE |
|------|--------|-------|--------|--------------|---------------|
| | | | | | |





| ABS Direct E | ABS Direct Bath Wastes w/Push-Pull Closure - Full Kit (Less Pipe, With Elbow) | | | | | | | |
|--------------|---|------------|------------|---------------|---------|--|--|--|
| | 64DPPK-CP | 641DPPK-CP | 642DPPK-CP | Chrome Plated | \$59.77 | | | |



| ABS Direct | ABS Direct Bath Wastes w/Push-Pull Closure - Half Kit (Less Pipe, Less Elbow) | | | | | | | | | |
|------------|---|-------------|-------------|---------------|---------|--|--|--|--|--|
| | 64DPPHK-CP | 641DPPHK-CP | 642DPPHK-CP | Chrome Plated | \$53.79 | | | | | |
| | | | | | | | | | | |



US04-25LPG Effective April 1, 2025 Section 05 - WASTE & OVERFLOW - ABS Tip-Toe Closure



| Bell | Square | Round | FINISH | TUB DEPTH | LIST PRICE |
|------|--------|-------|--------|--------------|---------------|
| | | | | | |

| ABS Offse | t Bath Wastes w/ | Γip-Toe Closure | - Complete (wit | h Pipe, Fittings, a | nd Trim) | |
|-----------|------------------|-----------------|-----------------|---------------------|----------|---------|
| | 6040TIP-CP | 6041TIP-CP | 6042TIP-CP | Chrome Plated | 16" | \$57.55 |
| | 6040TIP-20CP | 6041TIP-20CP | 6042TIP-20CP | Chrome Plated | 20" | \$59.59 |



| ABS Offset I | ABS Offset Bath Wastes w/Tip-Toe Closure - Full Kit (Less Pipe, With Tee) | | | | | | | | |
|--------------|---|-------------|-------------|---------------|---------|--|--|--|--|
| | 6040TIPK-CP | 6041TIPK-CP | 6042TIPK-CP | Chrome Plated | \$44.37 | | | | |



| ABS Offset | Bath Wastes w/ | Tip-Toe Closure | - Half Kit (Less | Pipe, Less Tee) | |
|------------|----------------|-----------------|------------------|-----------------|---------|
| | 6040TIPHK-CP | 6041TIPHK-CP | 6042TIPHK-CP | Chrome Plated | \$41.09 |
| | | | | | |





US04-25LPG Effective April 1, 2025 Section 05 - WASTE & OVERFLOW - ABS Tip-Toe Closure

| Bell | Square | Round | FINISH | TUB DEPTH | LIST PRICE |
|------|--------|-------|--------|--------------|---------------|
| | | d. | | | |

ABS Direct Bath Wastes w/Tip-Toe Closure - Complete (with Pipe, Fittings, and Trim) 64DTIP-CP 641DTIP-CP 642DTIP-CP Chrome Plated 16" \$60.95 64DTIP-20CP 641DTIP-20CP 642DTIP-20CP Chrome Plated 20" \$63.17




| ABS Direct E | ABS Direct Bath Wastes w/Tip-Toe Closure - Full Kit (Less Pipe, With Elbow) | | | | | | | | |
|--------------|---|-------------|-------------|---------------|--|---------|--|--|--|
| | 64DTIPK-CP | 641DTIPK-CP | 642DTIPK-CP | Chrome Plated | | \$47.06 | | | |



| ABS Direct I | ABS Direct Bath Wastes w/Tip-Toe Closure - Half Kit (Less Pipe, Less Elbow) | | | | | | | |
|--------------|---|--------------|--------------|---------------|---------|--|--|--|
| | 64DTIPHK-CP | 641DTIPHK-CP | 642DTIPHK-CP | Chrome Plated | \$43.55 | | | |



US04-25LPG Effective April 1, 2025 Section 05 - WASTE & OVERFLOW - ABS Twirl™ Closure



| Bell | Square | Round | FINISH | TUB DEPTH | LIST PRICE |
|------|--------|-------|--------|--------------|---------------|
| | | | | | |

| ABS Offset Bath Wastes w/Twirl™ Closure - Complete (with Pipe, Fittings, and Trim) | | | | | | | | |
|--|------------|------------|------------|---------------|-----|---------|--|--|
| | 6040T-CP | 6041T-CP | 6042T-CP | Chrome Plated | 16" | \$63.31 | | |
| | 6040T-20CP | 6041T-20CP | 6042T-20CP | Chrome Plated | 20" | \$65.56 | | |



| ABS Offset I | Bath Wastes w/1 | wirl™ Closure | - Full Kit (Less I | Pipe, With Tee) | |
|--------------|-----------------|---------------|--------------------|-----------------|---------|
| | 6040TK-CP | 6041TK-CP | 6042TK-CP | Chrome Plated | \$48.86 |



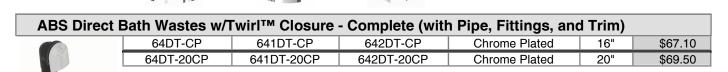
| ABS Offset Bath Wastes w/Twirl™ Closure - Half Kit (Less Pipe, Less Tee) | | | | | | | | | |
|--|------------|------------|------------|---------------|---------|--|--|--|--|
| | 6040THK-CP | 6041THK-CP | 6042THK-CP | Chrome Plated | \$45.22 | | | | |
| | | | | | | | | | |





US04-25LPG Effective April 1, 2025 Section 05 - WASTE & OVERFLOW - ABS Twirl™ Closure

| Bell | Square | Round | FINISH | TUB DEPTH | LIST PRICE |
|------|--------|-------|--------|--------------|---------------|
| | | | | | |



| ABS Direct | Bath Wastes w/ | wirl™ Closure | - Full Kit (Less I | Pipe, With Elbow) | |
|------------|----------------|---------------|--------------------|-------------------|---------|
| | 64DTK-CP | 641DTK-CP | 642DTK-CP | Chrome Plated | \$51.76 |



| ABS Direct E | | | · · · · · | Pipe, Less Elbow) | 0.47.0 |
|--------------|-----------|------------|------------|-------------------|---------------|
| | 64DTHK-CP | 641DTHK-CP | 642DTHK-CP | Chrome Plated | \$47.94 |
| | | | | | |

US04-25LPG Effective April 1, 2025 Section 05 - WASTE & OVERFLOW - PVC

Clicker® Closure



| Bell | Square | Round | FINISH | TUB DEPTH | LIST PRICE |
|------|--------|-------|--------|--------------|---------------|
| | | | | | |

| PVC Offset | Bath Wastes w/0 | Clicker® Closur | e - Complete (w | ith Pipe, Fittings, ar | nd Trim |) |
|------------|-----------------|-----------------|--------------------|------------------------|---------|----------|
| | 5150Q-CP | 5151Q-CP | 5152Q-CP | Chrome Plated | 16" | \$54.32 |
| | 5150Q-BCP | 5151Q-BCP | 5152Q-BCP | Brass Chrome Plated | 16" | \$73.83 |
| | 5150Q-BN | 5151Q-BN | 5152Q-BN | Brushed Nickel | 16" | \$131.84 |
| | 5150Q-MBL | 5151Q-MBL | 5152Q-MBL | Matte Black | 16" | \$131.84 |
| | 5150Q-POLN | 5151Q-POLN | 5152Q-POLN | Polished Nickel | 16" | \$131.84 |
| | 5150Q-VB | 5151Q-VB | 5152Q-VB | Venetian Bronze | 16" | \$131.8 |
| | 5150Q-W | 5151Q-W | 5152Q-W | White | 16" | \$131.84 |
| | 5150Q-BG | 5151Q-BG | 5152Q-BG | Brushed Gold | 16" | \$238.1 |
| 9 | 5150Q-LB | N/A | 5152Q-LB | Luxe Bronze | 16" | \$238.1 |
| | 5150Q-20CP | 5151Q-20CP | 5152Q-20CP | Chrome Plated | 20" | \$58.9 |
| | 5150Q-20BCP | 5151Q-20BCP | 5152Q-20BCP | Brass Chrome Plated | 20" | \$77.3 |
| | 5150Q-20BN | 5151Q-20BN | 5152Q-20BN | Brushed Nickel | 20" | \$136.5 |
| | 5150Q-20MBL | 5151Q-20MBL | 5152Q-20MBL | Matte Black | 20" | \$136.5 |
| | 5150Q-20POLN | 5151Q-20POLN | 5152Q-20POLN | Polished Nickel | 20" | \$136.5 |
| | 5150Q-20VB | 5151Q-20VB | 5152Q-20VB | Venetian Bronze | 20" | \$136.5 |
| | 5150Q-20W | 5151Q-20W | 5152Q-20W | White | 20" | \$136.5 |
| | 5150Q-20BG | 5151Q-20BG | 5152Q-20BG | Brushed Gold | 20" | \$256.2 |
| | 5150Q-20LB | N/A | 5152Q-20LB | Luxe Bronze | 20" | \$256.2 |
| VC Offset | Bath Wastes w/0 | Clicker® Closur | e - Full Kit (Less | s Pipe, With Tee) | | |
| | 5150QK-CP | 5151QK-CP | 5152QK-CP | Chrome Plated | | \$40.69 |
| - 104 | 5150QK-BCP | 5151QK-BCP | 5152QK-BCP | Brass Chrome Plated | | \$56.90 |
| | 5150QK-BN | 5151QK-BN | 5152QK-BN | Brushed Nickel | | \$101.7 |
| | 5150QK-MBL | 5151QK-MBL | 5152QK-MBL | Matte Black | | \$101.7 |
| | 5150QK-POLN | 5151QK-POLN | 5152QK-POLN | Polished Nickel | | \$101.7 |
| | 5150QK-VB | 5151QK-VB | 5152QK-VB | Venetian Bronze | | \$101.7 |
| | 5150QK-W | 5151QK-W | 5152QK-W | White | | \$101.7 |
| | 5150QK-BG | 5151QK-BG | 5152QK-BG | Brushed Gold | | \$222.70 |
| 10 | 5150QK-LB | N/A | 5152QK-LB | Luxe Bronze | | \$222.70 |

| PVC Offs | PVC Offset Bath Wastes w/Clicker® Closure - Half Kit (Less Pipe, Less Tee) | | | | | | | | | |
|----------|--|--------------|--------------|---------------------|----------|--|--|--|--|--|
| | 5150QHK-CP | 5151QHK-CP | 5152QHK-CP | Chrome Plated | \$37.68 | | | | | |
| | 5150QHK-BCP | 5151QHK-BCP | 5152QHK-BCP | Brass Chrome Plated | \$52.73 | | | | | |
| | 5150QHK-BN | 5151QHK-BN | 5152QHK-BN | Brushed Nickel | \$94.17 | | | | | |
| | 5150QHK-MBL | 5151QHK-MBL | 5152QHK-MBL | Matte Black | \$94.17 | | | | | |
| | 5150QHK-POLN | 5151QHK-POLN | 5152QHK-POLN | Polished Nickel | \$94.17 | | | | | |
| | 5150QHK-VB | 5151QHK-VB | 5152QHK-VB | Venetian Bronze | \$94.17 | | | | | |
| | 5150QHK-W | 5151QHK-W | 5152QHK-W | White | \$94.17 | | | | | |
| | 5150QHK-BG | 5151QHK-BG | 5152QHK-BG | Brushed Gold | \$216.21 | | | | | |
| | 5150QHK-LB | N/A | 5152QHK-LB | Luxe Bronze | \$216.2 | | | | | |



US04-25LPG Effective April 1, 2025 Section 05 - WASTE & OVERFLOW - PVC Clicker® Closure

| Bell | Square | Round | FINISH | TUB DEPTH | LIST PRICE |
|------|--------|-------|--------|--------------|---------------|
| | | | | | |



| PVC Direct I | PVC Direct Bath Wastes w/Clicker® Closure - Half Kit (Less Pipe, Less Elbow) | | | | | | | | | |
|--------------|--|--------------|--------------|---------------------|----------|--|--|--|--|--|
| | 54DQHK-CP | 541DQHK-CP | 542DQHK-CP | Chrome Plated | \$39.92 | | | | | |
| | 54DQHK-BCP | 541DQHK-BCP | 542DQHK-BCP | Brass Chrome Plated | \$55.90 | | | | | |
| | 54DQHK-BN | 541DQHK-BN | 542DQHK-BN | Brushed Nickel | \$99.83 | | | | | |
| | 54DQHK-MBL | 541DQHK-MBL | 542DQHK-MBL | Matte Black | \$99.83 | | | | | |
| | 54DQHK-POLN | 541DQHK-POLN | 542DQHK-POLN | Polished Nickel | \$99.83 | | | | | |
| | 54DQHK-VB | 541DQHK-VB | 542DQHK-VB | Venetian Bronze | \$99.83 | | | | | |
| | 54DQHK-W | 541DQHK-W | 542DQHK-W | White | \$99.83 | | | | | |
| | 54DQHK-BG | 541DQHK-BG | 542DQHK-BG | Brushed Gold | \$224.13 | | | | | |
| | 54DQHK-LB | N/A | 542DQHK-LB | Luxe Bronze | \$224.13 | | | | | |
| | D4DQHK-LD | IN/A | U4ZDQNN-LD | Luxe Biolize | φ224.13 | | | | | |

US04-25LPG Effective April 1, 2025 Section 05 - WASTE & OVERFLOW - PVC Lift & Turn Closure





| Bell | Square | Round | FINISH | TUB DEPTH | LIST PRICE |
|------|--------|-------|--------|--------------|---------------|
| | | | | | |

| PVC Offset Bath Wastes w/Lift & Turn Closure - Complete (with Pipe, Fittings, and Trim) | | | | | | | | | | |
|---|------------|------------|------------|-----------------|-----|----------|--|--|--|--|
| | 5150L-CP | 5151L-CP | 5152L-CP | Chrome Plated | 16" | \$66.74 | | | | |
| | 5150L-BN | 5151L-BN | 5152L-BN | Brushed Nickel | 16" | \$166.78 | | | | |
| | 5150L-VB | 5151L-VB | 5152L-VB | Venetian Bronze | 16" | \$166.78 | | | | |
| | 5150L-W | 5151L-W | 5152L-W | White | 16" | \$200.13 | | | | |
| | 5150L-20CP | 5151L-20CP | 5152L-20CP | Chrome Plated | 20" | \$68.73 | | | | |
| | 5150L-20BN | 5151L-20BN | 5152L-20BN | Brushed Nickel | 20" | \$172.74 | | | | |
| | 5150L-20VB | 5151L-20VB | 5152L-20VB | Venetian Bronze | 20" | \$172.74 | | | | |
| | 5150L-20W | 5151L-20W | 5152L-20W | White | 20" | \$207.30 | | | | |
| | | | | | | | | | | |

| PVC Offset | PVC Offset Bath Wastes w/Lift & Turn Closure - Full Kit (Less Pipe, With Tee) | | | | | | | | | | |
|------------|---|-----------|-----------|-----------------|----------|--|--|--|--|--|--|
| | 5150LK-CP | 5151LK-CP | 5152LK-CP | Chrome Plated | \$51.47 | | | | | | |
| | 5150LK-BN | 5151LK-BN | 5152LK-BN | Brushed Nickel | \$128.68 | | | | | | |
| | 5150LK-VB | 5151LK-VB | 5152LK-VB | Venetian Bronze | \$128.68 | | | | | | |
| | 5150LK-W | 5151LK-W | 5152LK-W | White | \$176.95 | | | | | | |



| PVC Offset Bath Wastes w/Lift & Turn Closure - Half Kit (Less Pipe, Less Tee) | | | | | | | | | |
|---|------------|------------|------------|-----------------|----------|--|--|--|--|
| | 5150LHK-CP | 5151LHK-CP | 5152LHK-CP | Chrome Plated | \$47.64 | | | | |
| 3300 | 5150LHK-BN | 5151LHK-BN | 5152LHK-BN | Brushed Nickel | \$119.14 | | | | |
| | 5150LHK-VB | 5151LHK-VB | 5152LHK-VB | Venetian Bronze | \$119.14 | | | | |
| | 5150LHK-W | 5151LHK-W | 5152LHK-W | White | \$166.79 | | | | |
| | | | | | | | | | |





US04-25LPG Effective April 1, 2025 Section 05 - WASTE & OVERFLOW - PVC Lift & Turn Closure

| Bell | Square | Round | FINISH | TUB DEPTH | LIST PRICE |
|------|--------|--|--------|--------------|---------------|
| | | and the same of th | | | |

| PVC Direct Bath Wastes w/Lift & Turn Closure - Complete (with Pipe, Fittings, and Trim) | | | | | | | | | | |
|---|-----------|------------|------------|-----------------|-----|----------|--|--|--|--|
| | 54DL-CP | 541DL-CP | 542DL-CP | Chrome Plated | 16" | \$70.71 | | | | |
| | 54DL-BN | 541DL-BN | 542DL-BN | Brushed Nickel | 16" | \$171.80 | | | | |
| | 54DL-VB | 541DL-VB | 542DL-VB | Venetian Bronze | 16" | \$171.80 | | | | |
| | 54DL-W | 541DL-W | 542DL-W | White | 16" | \$205.16 | | | | |
| | 54DL-20CP | 541DL-20CP | 542DL-20CP | Chrome Plated | 20" | \$73.23 | | | | |
| | 54DL-20BN | 541DL-20BN | 542DL-20BN | Brushed Nickel | 20" | \$183.13 | | | | |
| | 54DL-20VB | 541DL-20VB | 542DL-20VB | Venetian Bronze | 20" | \$183.13 | | | | |
| | 54DL-20W | 541DL-20W | 542DL-20W | White | 20" | \$217.67 | | | | |
| | | | | | | | | | | |

| PVC Direct | PVC Direct Bath Wastes w/Lift & Turn Closure - Full Kit (Less Pipe, With Elbow) | | | | | | | | | |
|------------|---|-----------|-----------|-----------------|----------|--|--|--|--|--|
| | 54DLK-CP | 541DLK-CP | 542DLK-CP | Chrome Plated | \$56.27 | | | | | |
| | 54DLK-BN | 541DLK-BN | 542DLK-BN | Brushed Nickel | \$136.38 | | | | | |
| | 54DLK-VB | 541DLK-VB | 542DLK-VB | Venetian Bronze | \$136.38 | | | | | |
| | 54DLK-W | 541DLK-W | 542DLK-W | White | \$184.66 | | | | | |



| PVC Direct | PVC Direct Bath Wastes w/Lift & Turn Closure - Half Kit (Less Pipe, Less Elbow) | | | | | | | | | |
|------------|---|------------|------------|-----------------|----------|--|--|--|--|--|
| | 54DLHK-CP | 541DLHK-CP | 542DLHK-CP | Chrome Plated | \$50.53 | | | | | |
| | 54DLHK-BN | 541DLHK-BN | 542DLHK-BN | Brushed Nickel | \$126.28 | | | | | |
| | 54DLHK-VB | 541DLHK-VB | 542DLHK-VB | Venetian Bronze | \$126.28 | | | | | |
| | 54DLHK-W | 541DLHK-W | 542DLHK-W | White | \$173.93 | | | | | |
| | | | | | | | | | | |
| | | | | | | | | | | |



US04-25LPG Effective April 1, 2025 Section 05 - WASTE & OVERFLOW - PVC Plug & Chain Closure





| Bell | Square | Round | FINISH | TUB DEPTH | LIST PRICE |
|------|--------|-------|--------|--------------|---------------|
| | | d. | | | |

PVC Offset Bath Wastes w/Plug & Chain Closure - Complete (with Pipe, Fittings, and Trim) 5150CS-CP 5151CS-CP 5152CS-CP Chrome Plated 16" \$45.11 5150CS-20CP 5151CS-20CP 5152CS-20CP Chrome Plated 20" \$48.20



| PVC Offset E | PVC Offset Bath Wastes w/Plug & Chain Closure - Full Kit (Less Pipe, With Tee) | | | | | | | | |
|--------------|--|------------|------------|---------------|---------|--|--|--|--|
| | 5150CSK-CP | 5151CSK-CP | 5152CSK-CP | Chrome Plated | \$35.44 | | | | |



| PVC Offset | Bath Wastes w/F | Plug & Chain Cl | osure - Half Kit | (Less Pipe, Less Tee |) |
|------------|-----------------|-----------------|------------------|----------------------|---------|
| | 5150CSHK-CP | 5151CSHK-CP | 5152CSHK-CP | Chrome Plated | \$32.46 |





US04-25LPG Effective April 1, 2025 Section 05 - WASTE & OVERFLOW - PVC Plug & Chain Closure

| Bell | Square | Round | FINISH | TUB DEPTH | LIST PRICE |
|------|--------|-------|--------|--------------|---------------|
| | | | | | |

PVC Direct Bath Wastes w/Plug & Chain Closure - Complete (with Pipe, Fittings, and Trim) 54DCS-CP 541DCS-CP 542DCS-CP Chrome Plated 16" \$4



| 0 1 D00 01 | 0+1D00 01 | 072D00 01 | Official alca | 10 | ΨΤ.ΤΤ |
|-----------------------|-------------|-------------|---------------|-----|---------|
| 54DCS-20CP | 541DCS-20CP | 542DCS-20CP | Chrome Plated | 20" | \$50.44 |
| | | | | | |

PVC Direct Bath Wastes w/Plug & Chain Closure - Full Kit (Less Pipe, With Elbow)

54DCSK-CP 541DCSK-CP 542DCSK-CP Chrome Plated \$37.55



| PVC Direct I | Bath Wastes w/F | Plug & Chain Clo | osure - Half Kit (| Less Pipe, Less Ell | bow) | |
|--------------|-----------------|------------------|--------------------|---------------------|------|---------|
| | 54DCSHK-CP | 5/1DCSHK-CP | 5/2DCSHK-CP | Chrome Plated | | \$34.77 |



US04-25LPG Effective April 1, 2025 Section 05 - WASTE & OVERFLOW - PVC Push-Pull Closure

5150PP-20CP



Chrome Plated



20"

\$75.70

| Bell | Square | Round | FINISH | TUB DEPTH | LIST PRICE |
|------|--------|-------|--------|--------------|---------------|
| | | d. | | | |

PVC Offset Bath Wastes w/Push-Pull Closure - Complete (with Pipe, Fittings, and Trim) 5150PP-CP 5151PP-CP 5152PP-CP Chrome Plated 16" \$73.11

5152PP-20CP

5151PP-20CP



| PVC Offset E | Bath Wastes w/F | Push-Pull Closu | re - Full Kit (Les | s Pipe, With Tee) | |
|--------------|-----------------|-----------------|--------------------|-------------------|---------|
| | 5150PPK-CP | 5151PPK-CP | 5152PPK-CP | Chrome Plated | \$56.40 |



| PVC Offset | Bath Wastes w/Push- | Pull Closure - Half Kit (Le | ss Pipe, Less Tee) | |
|------------|---------------------|-----------------------------|--------------------|---------|
| | 5150PPHK-CP 515 | 1PPHK-CP 5152PPHK-CP | Chrome Plated | \$50.80 |





US04-25LPG Effective April 1, 2025 Section 05 - WASTE & OVERFLOW - PVC Push-Pull Closure

| Bell | Square | Round | FINISH | TUB DEPTH | LIST PRICE |
|------|--------|--|--------|--------------|---------------|
| | | da d | | | |

PVC Direct Bath Wastes w/Push-Pull Closure - Complete (with Pipe, Fittings, and Trim) 54DPP-CP 541DPP-CP 542DPP-CP Chrome Plated 16" \$77.50 54DPP-20CP 541DPP-20CP 542DPP-20CP Chrome Plated 20" \$80.25



| PVC Direct E | PVC Direct Bath Wastes w/Push-Pull Closure - Full Kit (Less Pipe, With Elbow) | | | | | | |
|--------------|---|------------|------------|---------------|---------|--|--|
| | 54DPPK-CP | 541DPPK-CP | 542DPPK-CP | Chrome Plated | \$59.77 | | |



| PVC Direct | PVC Direct Bath Wastes w/Push-Pull Closure - Half Kit (Less Pipe, Less Elbow) | | | | | | | | |
|-------------------|---|-------------|-------------|---------------|---------|--|--|--|--|
| | 54DPPHK-CP | 541DPPHK-CP | 542DPPHK-CP | Chrome Plated | \$53.79 | | | | |
| | | | | | | | | | |



US04-25LPG Effective April 1, 2025 Section 05 - WASTE & OVERFLOW - PVC Tip-Toe Closure



| Bell | Square | Round | FINISH | TUB DEPTH | LIST PRICE |
|------|--------|-------|--------|--------------|---------------|
| | | | | | |

| PVC Offset | PVC Offset Bath Wastes w/Tip-Toe Closure - Complete (with Pipe, Fittings, and Trim) | | | | | | | | | |
|------------|---|--------------|--------------|---------------|-----|---------|--|--|--|--|
| | 5150TIP-CP | 5151TIP-CP | 5152TIP-CP | Chrome Plated | 16" | \$57.55 | | | | |
| | 5150TIP-20CP | 5151TIP-20CP | 5152TIP-20CP | Chrome Plated | 20" | \$59.59 | | | | |



| PVC Offset E | PVC Offset Bath Wastes w/Tip-Toe Closure - Full Kit (Less Pipe, With Tee) | | | | | | | |
|--------------|---|-------------|-------------|---------------|---------|--|--|--|
| | 5150TIPK-CP | 5151TIPK-CP | 5152TIPK-CP | Chrome Plated | \$44.37 | | | |



| PVC Offset Bath Wastes w/Tip-Toe Closure - Half Kit (Less Pipe, Less Tee) | | | | | | | | |
|---|--------------|--------------|--------------|---------------|---------|--|--|--|
| | 5150TIPHK-CP | 5151TIPHK-CP | 5152TIPHK-CP | Chrome Plated | \$41.09 | | | |
| | | | | | | | | |





US04-25LPG Effective April 1, 2025 Section 05 - WASTE & OVERFLOW - PVC Tip-Toe Closure

| Bell | Square | Round | FINISH | TUB DEPTH | LIST PRICE |
|------|--------|-------|--------|--------------|---------------|
| | | d. | | | |

PVC Direct Bath Wastes w/Tip-Toe Closure - Complete (with Pipe, Fittings, and Trim) 54DTIP-CP 541DTIP-CP 542DTIP-CP Chrome Plated 16" \$60.95 54DTIP-20CP 541DTIP-20CP 542DTIP-20CP Chrome Plated 20" \$63.17



| PVC Direct E | PVC Direct Bath Wastes w/Tip-Toe Closure - Full Kit (Less Pipe, With Elbow) | | | | | | | |
|--------------|---|-------------|-------------|---------------|---------|--|--|--|
| | 54DTIPK-CP | 541DTIPK-CP | 542DTIPK-CP | Chrome Plated | \$47.06 | | | |



| PVC Direct Bath Wastes w/Tip-Toe Closure - Half Kit (Less Pipe, Less Elbow) | | | | | | | | |
|---|-------------|--------------|--------------|---------------|--|---------|--|--|
| | 54DTIPHK-CP | 541DTIPHK-CP | 542DTIPHK-CP | Chrome Plated | | \$43.55 | | |
| | | | | | | | | |



US04-25LPG Effective April 1, 2025 Section 05 - WASTE & OVERFLOW - PVC Twirl™ Closure



| Bell | Square | Round | FINISH | TUB DEPTH | LIST PRICE |
|------|--------|-------|--------|--------------|---------------|
| | | | | | |

| PVC Offset Bath Wastes w/Twirl™ Closure - Complete (with Pipe, Fittings, and Trim) | | | | | | | |
|--|------------|------------|------------|---------------|-----|---------|--|
| | 5150T-CP | 5151T-CP | 5152T-CP | Chrome Plated | 16" | \$63.31 | |
| | 5150T-20CP | 5151T-20CP | 5152T-20CP | Chrome Plated | 20" | \$65.56 | |



| PVC Offset E | PVC Offset Bath Wastes w/Twirl™ Closure - Full Kit (Less Pipe, With Tee) | | | | | | | |
|--------------|--|-----------|-----------|---------------|---------|--|--|--|
| | 5150TK-CP | 5151TK-CP | 5152TK-CP | Chrome Plated | \$48.86 | | | |



| PVC Offset E | PVC Offset Bath Wastes w/Twirl™ Closure - Half Kit (Less Pipe, Less Tee) | | | | | | |
|--------------|--|------------|------------|---------------|---------|--|--|
| | 5150THK-CP | 5151THK-CP | 5152THK-CP | Chrome Plated | \$45.22 | | |





US04-25LPG Effective April 1, 2025 Section 05 - WASTE & OVERFLOW - PVC Twirl™ Closure

| Bell | Square | Round | FINISH | TUB DEPTH | LIST PRICE |
|------|--------|-------|--------|--------------|---------------|
| | | | | | |



| PVC Direct E | Bath Wastes w/T | wirl™ Closure - | - Full Kit (Less F | Pipe, With Elbow) | |
|--------------|-----------------|-----------------|--------------------|-------------------|---------|
| | 54DTK-CP | 541DTK-CP | 542DTK-CP | Chrome Plated | \$51.76 |



| PVC Direct E | PVC Direct Bath Wastes w/Twirl™ Closure - Half Kit (Less Pipe, Less Elbow) | | | | | | |
|--------------|--|------------|------------|---------------|---------|--|--|
| | 54DTHK-CP | 541DTHK-CP | 542DTHK-CP | Chrome Plated | \$47.94 | | |



US04-25LPG Effective April 1, 2025 Section 05 - WASTE & OVERFLOW - BRASS Clicker® Closure





| Bell | Square | Round | FINISH | TUB DEPTH | LIST PRICE |
|------|--------|-------|--------|--------------|---------------|
| | | d. | | | |





US04-25LPG Effective April 1, 2025 Section 05 - WASTE & OVERFLOW - BRASS **Clicker® Closure**

| Bell | Square | Round | FINISH | TUB DEPTH | LIST PRICE |
|------|--------|-------|--------|--------------|---------------|
| | | | | | |

| Brass 20GA | Brass 20GA Direct Bath Wastes w/Clicker® Closure | | | | | | | | |
|------------|--|---------------|---------------|---------------------|-----|----------|--|--|--|
| | 314DQ-CP-L | 3141DQ-CP-L | 3142DQ-CP-L | Chrome Plated | 16" | \$204.53 | | | |
| | 314DQ-BCP | 3141DQ-BCP | 3142DQ-BCP | Brass Chrome Plated | 16" | \$275.75 | | | |
| | 314DQ-BN | 3141DQ-BN | 3142DQ-BN | Brushed Nickel | 16" | \$309.57 | | | |
| | 314DQ-MBL | 3141DQ-MBL | 3142DQ-MBL | Matte Black | 16" | \$309.57 | | | |
| | 314DQ-POLN | 3141DQ-POLN | 3142DQ-POLN | Polished Nickel | 16" | \$309.57 | | | |
| | 314DQ-VB | 3141DQ-VB | 3142DQ-VB | Venetian Bronze | 16" | \$309.57 | | | |
| | 314DQ-W | 3141DQ-W | 3142DQ-W | White | 16" | \$309.57 | | | |
| | 314DQ-BG | 3141DQ-BG | 3142DQ-BG | Brushed Gold | 16" | \$448.78 | | | |
| | 314DQ-LB | N/A | 3142DQ-LB | Luxe Bronze | 16" | \$448.78 | | | |
| | 314DQ-20CP | 3141DQ-20CP | 3142DQ-20CP | Chrome Plated | 20" | \$221.12 | | | |
| | 314DQ-20BCP | 3141DQ-20BCP | 3142DQ-20BCP | Brass Chrome Plated | 20" | \$297.80 | | | |
| | 314DQ-20BN | 3141DQ-20BN | 3142DQ-20BN | Brushed Nickel | 20" | \$334.33 | | | |
| | 314DQ-20MBL | 3141DQ-20MBL | 3142DQ-20MBL | Matte Black | 20" | \$334.33 | | | |
| | 314DQ-20POLN | 3141DQ-20POLN | 3142DQ-20POLN | Polished Nickel | 20" | \$334.33 | | | |
| | 314DQ-20VB | 3141DQ-20VB | 3142DQ-20VB | Venetian Bronze | 20" | \$334.33 | | | |
| | 314DQ-20W | 3141DQ-20W | 3142DQ-20W | White | 20" | \$334.33 | | | |
| | 314DQ-20BG | 3141DQ-20BG | 3142DQ-20BG | Brushed Gold | 20" | \$421.81 | | | |
| | 314DQ-20LB | N/A | 3142DQ-20LB | Luxe Bronze | 20" | \$421.81 | | | |

US04-25LPG

Effective April 1, 2025 Section 05 - WASTE & OVERFLOW - BRASS **Lift & Turn Closure**





| Bell | Square | Round | FINISH | TUB DEPTH | LIST PRICE |
|------|--------|-------|--------|--------------|---------------|
| | | | | | |

| Brass 20GA Offset Bath Wastes w/Lift & Turn Closure | | | | | | | | |
|--|-------------|--------------|--------------|-----------------|-----|----------|--|--|
| | 314L-CP-L | 3141L-CP-L | 3142L-CP-L | Chrome Plated | 16" | \$195.43 | | |
| | 314L-BN | 3141L-BN | 3142L-BN | Brushed Nickel | 16" | \$310.49 | | |
| | 314L-VB | 3141L-VB | 3142L-VB | Venetian Bronze | 16" | \$310.49 | | |
| | 314L-W | 3141L-W | 3142L-W | White | 16" | \$388.11 | | |
| | 314L-20CP-L | 3141L-20CP-L | 3142L-20CP-L | Chrome Plated | 20" | \$203.93 | | |
| | 314L-20BN | 3141L-20BN | 3142L-20BN | Brushed Nickel | 20" | \$337.81 | | |
| | 314L-20VB | 3141L-20VB | 3142L-20VB | Venetian Bronze | 20" | \$337.81 | | |
| The state of the s | 314L-20W | 3141L-20W | 3142L-20W | White | 20" | \$422.27 | | |

| Brass 20GA Offset Bath Wastes w/Zinc Lift & Turn Closure | | | | | | |
|--|------------|-------------|-------------|---------------|-----|----------|
| | 314LZ-CP | 3141LZ-CP | 3142LZ-CP | Chrome Plated | 16" | \$156.35 |
| | 314LZ-20CP | 3141LZ-20CP | 3142LZ-20CP | Chrome Plated | 20" | \$211.13 |





US04-25LPG Effective April 1, 2025 Section 05 - WASTE & OVERFLOW - BRASS Lift & Turn Closure

| Bell | Square | Round | FINISH | TUB DEPTH | LIST PRICE |
|------|--------|-------|--------|--------------|---------------|
| | | | | | |

| Brass 20GA | Brass 20GA Direct Bath Wastes w/Lift & Turn Closure | | | | | | | | |
|------------|---|-------------|-------------|-----------------|-----|----------|--|--|--|
| | 314DL-CP | 3141DL-CP | 3142DL-CP | Chrome Plated | 16" | \$203.48 | | | |
| | 314DL-BN | 3141DL-BN | 3142DL-BN | Brushed Nickel | 16" | \$325.52 | | | |
| | 314DL-VB | 3141DL-VB | 3142DL-VB | Venetian Bronze | 16" | \$325.52 | | | |
| | 314DL-W | 3141DL-W | 3142DL-W | White | 16" | \$406.90 | | | |
| | 314DL-20CP | 3141DL-20CP | 3142DL-20CP | Chrome Plated | 20" | \$223.81 | | | |
| | 314DL-20BN | 3141DL-20BN | 3142DL-20BN | Brushed Nickel | 20" | \$358.07 | | | |
| | 314DL-20VB | 3141DL-20VB | 3142DL-20VB | Venetian Bronze | 20" | \$358.07 | | | |
| (S) | 314DL-20W | 3141DL-20W | 3142DL-20W | White | 20" | \$447.59 | | | |
| | | | | | | | | | |

US04-25LPG

Effective April 1, 2025 Section 05 - WASTE & OVERFLOW - BRASS

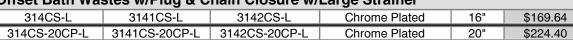






| Bell | Square | Round | FINISH | TUB DEPTH | LIST PRICE |
|------|--------|-------|--------|--------------|---------------|
| | | d. | | | |







| Brass 20GA | Brass 20GA Offset Bath Wastes w/Plug & Chain Closure w/Small Strainer | | | | | | |
|------------|---|----------|----------|---------------|-----|--|--|
| | 314CS-S | 3141CS-S | 3142CS-S | Chrome Plated | 16" | | |
| | | | | | | | |



| 314CS-S | 3141CS-S | 3142CS-S | Chrome Plated | 16" | \$137.09 |
|--------------|---------------|---------------|---------------|-----|----------|
| 314BXCS-S | 3141BXCS-S | 3142BXCS-S | Chrome Plated | 16" | \$155.69 |
| 314CS-20CP-S | 3141CS-20CP-S | 3142CS-20CP-S | Chrome Plated | 20" | \$184.90 |





US04-25LPG Effective April 1, 2025 Section 05 - WASTE & OVERFLOW - BRASS Plug & Chain Closure

| Bell | Square | Round | FINISH | TUB DEPTH | LIST PRICE |
|------|--------|-------|--------|--------------|---------------|
| | | | | | |

| Brass 20GA | Direct Bath Was | stes w/Plug & C | hain Closure | | | |
|------------|------------------------|-----------------|--------------|---------------|-----|----------|
| | 314DCS | 3141DCS | 3142DCS | Chrome Plated | 16" | \$178.86 |

US04-25LPG Effective April 1, 2025 Section 05 - WASTE & OVERFLOW - BRASS Push-Pull Closure





| Bell | Square | Round | FINISH | TUB DEPTH | LIST PRICE |
|------|--------|-------|--------|--------------|---------------|
| | | | | | |

| Brass 20GA Offset Bath Wastes w/Push-Pull Closure | | | | | | |
|---|------------|-------------|-------------|---------------|-----|----------|
| _ | 314PP-CP-L | 3141PP-CP-L | 3142PP-CP-L | Chrome Plated | 16" | \$184.04 |
| | 314PP-20CP | 3141PP-20CP | 3142PP-20CP | Chrome Plated | 20" | \$192.80 |





US04-25LPG Effective April 1, 2025 Section 05 - WASTE & OVERFLOW - BRASS Push-Pull Closure

| Bell | Square | Round | FINISH | TUB DEPTH | LIST PRICE |
|------|--------|-------|--------|--------------|---------------|
| | | | | | |

| Brass 20GA Direct Bath Wastes w/Push-Pull Closure | | | | | | |
|---|-------------|--------------|--------------|---------------|-----|----------|
| | 314DPP-CP | 3141DPP-CP | 3142DPP-CP | Chrome Plated | 16" | \$185.80 |
| | 314DPP-20CP | 3141DPP-20CP | 3142DPP-20CP | Chrome Plated | 20" | \$204.39 |

US04-25LPG Effective April 1, 2025 Section 05 - WASTE & OVERFLOW - BRASS Tip-Toe Closure



| Bell | Square | Round | FINISH | TUB DEPTH | LIST PRICE |
|------|--------|-------|--------|--------------|---------------|
| | | | | | |

| Brass 20GA Offset Bath Wastes w/Tip-Toe Closure | | | | | | | |
|---|-------------|--------------|--------------|---------------|-----|----------|--|
| | 314TIP-CP | 3141TIP-CP | 3142TIP-CP | Chrome Plated | 16" | \$206.89 | |
| | 314TIP-20CP | 3141TIP-20CP | 3142TIP-20CP | Chrome Plated | 20" | \$227.57 | |





US04-25LPG Effective April 1, 2025 Section 05 - WASTE & OVERFLOW - BRASS Tip-Toe Closure

| Bell | Square | Round | FINISH | TUB DEPTH | LIST PRICE |
|------|--------|-------|--------|--------------|---------------|
| | | 200 | | | |

| Brass 20GA Direct Bath Wastes w/Tip-Toe Closure | | | | | | | |
|---|--------------|---------------|---------------|---------------|-----|----------|--|
| | 314DTIP-CP | 3141DTIP-CP | 3142DTIP-CP | Chrome Plated | 16" | \$219.30 | |
| | 314DTIP-20CP | 3141DTIP-20CP | 3142DTIP-20CP | Chrome Plated | 20" | \$241.22 | |

US04-25LPG Effective April 1, 2025 Section 05 - WASTE & OVERFLOW - BRASS Twirl™ Closure



| Bell | Square | Round | FINISH | TUB DEPTH | LIST PRICE |
|------|--------|-------|--------|--------------|---------------|
| | | | | | |

| Brass 20GA Offset Bath Wastes w/Twirl™ Closure | | | | | | | | |
|--|-----------|------------|------------|---------------|-----|----------|--|--|
| | 314T-CP | 3141T-CP | 3142T-CP | Chrome Plated | 16" | \$188.49 | | |
| | N/A | N/A | 3142T-20CP | Chrome Plated | 20" | \$158.31 | | |
| , i | 314T-20CP | 3141T-20CP | N/A | Chrome Plated | 20" | \$197.88 | | |





US04-25LPG Effective April 1, 2025 Section 05 - WASTE & OVERFLOW - BRASS Twirl™ Closure

| Bell | Square | Round | FINISH | TUB DEPTH | LIST PRICE |
|------|--------|-------|--------|--------------|---------------|
| | | d. | | | |

| Brass 20GA | Direct Bath Wa | stes w/Twirl™ C | Closure | | | |
|------------|----------------|-----------------|-------------|---------------|-----|----------|
| | 314DT-CP | 3141DT-CP | 3142DT-CP | Chrome Plated | 16" | \$196.19 |
| | 314DT-20CP | 3141DT-20CP | 3142DT-20CP | Chrome Plated | 20" | \$215.81 |

Effective April 1, 2025





Section 05 - WASTE & OVERFLOW Cable-Drive® Closure

| | PART# | FINISH | CABLE LENGTH | TUB DEPTH | LIST PRICE |
|---------------|--------------------|------------------------|-----------------|--------------|---------------|
| ABS Offset Ba | ath Wastes w/Cable | -Drive® Closure - Com | plete | | |
| | 6342C-20CP | Chrome Plated | 27.5" | 17"-24" | \$152.16 |
| | 6342C-20BCP | Brass Chrome Plated | 27.5" | 17"-24" | \$213.04 |
| | 6342C-20BN | Brushed Nickel | 27.5" | 17"-24" | \$380.41 |
| / | 6342C-20MBL | Matte Black | 27.5" | 17"-24" | \$380.41 |
| | 6342C-20POLN | Polished Nickel | 27.5" | 17"-24" | \$380.41 |
| | 6342C-20VB | Venetian Bronze | 27.5" | 17"-24" | \$380.41 |
| | 6342C-20W | White | 27.5" | 17"-24" | \$380.41 |
| | 6342C-27CP | Chrome Plated | 39" | 20"-25" | \$170.43 |
| | 6342C-27BCP | Brass Chrome Plated | 39" | 20"-25" | \$238.60 |
| | 6342C-27BN | Brushed Nickel | 39" | 20"-25" | \$426.04 |
| | 6342C-27MBL | Matte Black | 39" | 20"-25" | \$426.04 |
| | 6342C-27POLN | Polished Nickel | 39" | 20"-25" | \$426.04 |
| | 6342C-27VB | Venetian Bronze | 39" | 20"-25" | \$426.04 |
| | 6342C-27W | White | 39" | 20"-25" | \$426.04 |
| ABS Offset Ba | ath Wastes w/Cable | -Drive® Closure - Full | Kit (Less Pipe, | With Tee) | |
| | 6342CK-CP | Chrome Plated | 27.5" | 17"-24" | \$121.75 |
| | 6342CK-BCP | Brass Chrome Plated | 27.5" | 17"-24" | \$188.68 |
| | 6342CK-BN | Brushed Nickel | 27.5" | 17"-24" | \$304.33 |
|) | 6342CK-MBL | Matte Black | 27.5" | 17"-24" | \$304.33 |
| | 6342CK-POLN | Polished Nickel | 27.5" | 17"-24" | \$304.33 |
| | 6342CK-VB | Venetian Bronze | 27.5" | 17"-24" | \$304.33 |
| | 6342CK-W | White | 27.5" | 17"-24" | \$304.33 |
| | 6342CK-1M-CP | Chrome Plated | 39" | 20"-25" | \$170.74 |
| | 6342CK-1M-BN | Brushed Nickel | 39" | 20"-25" | \$353.93 |
| | 6342CK-1M-VB | Venetian Bronze | 39" | 20"-25" | \$353.93 |
| | 6342CK-1.5M-CP | Chrome Plated | 59" | 30" | \$187.84 |





US04-25LPG

Effective April 1, 2025

Section 05 - WASTE & OVERFLOW - PVC Cable-Drive® Closure

| | PART # | FINISH | CABLE LENGTH | TUB DEPTH | LIST PRICE | | |
|---------------|--|------------------------|-----------------|--------------|---------------|--|--|
| PVC Offset Ba | PVC Offset Bath Wastes w/Cable-Drive® Closure - Complete | | | | | | |
| | 5151C-20CP | Chrome Plated | 27.5" | 17"-24" | \$152.16 | | |
| | 5151C-20BCP | Brass Chrome Plated | 27.5" | 17"-24" | \$213.04 | | |
| | 5151C-20BN | Brushed Nickel | 27.5" | 17"-24" | \$380.41 | | |
|) | 5151C-20MBL | Matte Black | 27.5" | 17"-24" | \$380.41 | | |
| | 5151C-20POLN | Polished Nickel | 27.5" | 17"-24" | \$380.41 | | |
| | 5151C-20VB | Venetian Bronze | 27.5" | 17"-24" | \$380.41 | | |
| | 5151C-20W | White | 27.5" | 17"-24" | \$380.41 | | |
| | 5151C-27CP | Chrome Plated | 39" | 20"-25" | \$170.43 | | |
| | 5151C-27BCP | Brass Chrome Plated | 39" | 20"-25" | \$238.60 | | |
| | 5151C-27BN | Brushed Nickel | 39" | 20"-25" | \$426.04 | | |
| | 5151C-27MBL | Matte Black | 39" | 20"-25" | \$426.04 | | |
| | 5151C-27POLN | Polished Nickel | 39" | 20"-25" | \$426.04 | | |
| | 5151C-27VB | Venetian Bronze | 39" | 20"-25" | \$426.04 | | |
| | 5151C-27W | White | 39" | 20"-25" | \$426.04 | | |
| PVC Offset Ba | ith Wastes w/Cable | -Drive® Closure - Full | Kit (Less Pipe, | With Tee) | | | |
| | 5151CK-CP | Chrome Plated | 27.5" | 17"-24" | \$121.75 | | |
| | 5151CK-BCP | Brass Chrome Plated | 27.5" | 17"-24" | \$188.68 | | |
| | 5151CK-BN | Brushed Nickel | 27.5" | 17"-24" | \$304.33 | | |
|) | 5151CK-MBL | Matte Black | 27.5" | 17"-24" | \$304.33 | | |
| | 5151CK-POLN | Polished Nickel | 27.5" | 17"-24" | \$304.33 | | |
| | 5151CK-VB | Venetian Bronze | 27.5" | 17"-24" | \$304.33 | | |
| | 5151CK-W | White | 27.5" | 17"-24" | \$304.33 | | |
| | 5151CK-1M-CP | Chrome Plated | 39" | 20"-25" | \$162.59 | | |
| | 5151CK-1M-BN | Brushed Nickel | 39" | 20"-25" | \$320.16 | | |
| | 5151CK-1M-VB | Venetian Bronze | 39" | 20"-25" | \$320.16 | | |

Section 05 - WASTE & OVERFLOW





| | PART # | FINISH | CABLE LENGTH | TUB DEPTH | LIST PRICE |
|------------|--------------------|-----------------------|-----------------|--------------|---------------|
| Brass 20GA | Direct Bath Wastes | w/Cable-Drive® Closur | e (Less Pipe, V | Vith Tee) | |
| | 314DC-20BCP | Brass Chrome Plated | 27.5" | 17"-24" | \$284.42 |
| 7 | 314DC-20MBL | Matte Black | 27.5" | 17"-24" | \$474.01 |
| | 314DC-20POLN | Polished Nickel | 27.5" | 17"-24" | \$474.01 |
| | 314DC-20BN | Brushed Nickel | 27.5" | 17"-24" | \$592.52 |
|) II | 314DC-20VB | Venetian Bronze | 27.5" | 17"-24" | \$592.52 |
| | 314DC-20W | White | 27.5" | 17"-24" | \$592.52 |
| | 314DC-27BCP | Brass Chrome Plated | 39" | 20"-25" | \$318.56 |
| | 314DC-27BN | Brushed Nickel | 39" | 20"-25" | \$530.90 |
| | 314DC-27MBL | Matte Black | 39" | 20"-25" | \$530.90 |
| | 314DC-27POLN | Polished Nickel | 39" | 20"-25" | \$663.63 |
| | 314DC-27VB | Venetian Bronze | 39" | 20"-25" | \$663.63 |
| | 314DC-27W | White | 39" | 20"-25" | \$663.63 |



Section 05 - WASTE & OVERFLOW Cable-Drive® Bath Waste Rough-in and Trim Program

Cable-Drive® Rough-in and Trim program - Rough-ins (Trim Kit required)

| | PART# | KIT TYPE | CABLE LENGTH | TUB DEPTH | LIST PRICE | | |
|----------------|---|----------------------------------|-----------------|--------------|---------------|--|--|
| ABS Offset Bat | ABS Offset Bath Wastes Cable-Drive® Rough-in Kits | | | | | | |
| <u> </u> | 6342CRI-HK | Half Kit - (Less Pipe, Less Tee) | 27.5" | 17"-24" | \$98.70 | | |
| | 6342CRI-K | Full Kit - (Less Pipe, With Tee) | 27.5" | 17"-24" | \$100.73 | | |
| | 6342CRI-20 | Complete - (With Pipe & Tee) | 27.5" | 17"-24" | \$176.46 | | |
| | 6342CRI-27 | Complete - (With Pipe & Tee) | 27.5" | 17"-24" | \$190.54 | | |
| | 6342CRI-39HK | Half Kit - (Less Pipe, Less Tee) | 39" | 20"-25" | \$104.12 | | |
| | 6342CRI-39K | Full Kit - (Less Pipe, With Tee) | 39" | 20"-25" | \$106.14 | | |
| | 6342CRI-45HK | Half Kit - (Less Pipe, Less Tee) | 45" | 25"-29" | \$119.28 | | |
| | 6342CRI-45K | Full Kit - (Less Pipe, With Tee) | 45" | 25"-29" | \$121.31 | | |
| | 6342CRI-59HK | Half Kit - (Less Pipe, Less Tee) | 59" | 30" | \$133.77 | | |
| | 6342CRI-59K | Full Kit - (Less Pipe, With Tee) | 59" | 30" | \$135.80 | | |

PVC Offset Bath Wastes Cable-Drive® Rough-in Kits



| | | | | |
|--------------|----------------------------------|-------|---------|----------|
| 5151CRI-HK | Half Kit - (Less Pipe, Less Tee) | 27.5" | 17"-24" | \$98.70 |
| 5151CRI-K | Full Kit - (Less Pipe, With Tee) | 27.5" | 17"-24" | \$100.73 |
| 5151CRI-20 | Complete - (With Pipe & Tee) | 27.5" | 17"-24" | \$176.46 |
| 5151CRI-27 | Complete - (With Pipe & Tee) | 27.5" | 17"-24" | \$190.54 |
| 5151CRI-39HK | Half Kit - (Less Pipe, Less Tee) | 39" | 20"-25" | \$104.12 |
| 5151CRI-39K | Full Kit - (Less Pipe, With Tee) | 39" | 20"-25" | \$106.14 |
| 5151CRI-45HK | Half Kit - (Less Pipe, Less Tee) | 45" | 25"-29" | \$119.28 |
| 5151CRI-45K | Full Kit - (Less Pipe, With Tee) | 45" | 25"-29" | \$121.31 |
| 5151CRI-59HK | Half Kit - (Less Pipe, Less Tee) | 59" | 30" | \$133.77 |
| 5151CRI-59K | Full Kit - (Less Pipe, With Tee) | 59" | 30" | \$135.80 |
| | | | | |



Section 05 - WASTE & OVERFLOW

Cable-Drive® Bath Waste Rough-in and Trim Program

Cable-Drive® Rough-in and Trim program - Trims (Rough-in Kit required)

| | PART # | PART# | LIST PRICE |
|-------------------|-------------|---------------------|---------------|
| Cable-Drive® Trin | n Kits | | |
| | TR02C-CP | Chrome Plated | \$53.58 |
| | TRB02C-BCP | Brass Chrome Plated | \$131.38 |
| | TRB02C-BN | Brushed Nickel | \$170.74 |
| | TRB02C-MBL | Matte Black | \$170.74 |
| | TRB02C-POLN | Polished Nickel | \$170.74 |
| | TRB02C-VB | Venetian Bronze | \$170.74 |
| | TRB02C-W | White | \$170.74 |

Cable-Drive® Trim Kits - w/Accessability Control Lever TR02C-CP-A \$57.52 Chrome Plated TRB02C-BCP-A **Brass Chrome Plated** \$145.86 TRB02C-BN-A **Brushed Nickel** \$210.93 TRB02C-MBL-A Matte Black \$210.93 TRB02C-POLN-A Polished Nickel \$210.93 TRB02C-VB-A Venetian Bronze \$210.93 TRB02C-W-A White \$210.93





Section 05 - WASTE & OVERFLOW - ABS

Standard & Testable Bath Waste Rough-in and Trim Program

Rough-ins (Trim Kit required)

| PART # KIT TYPE TUB LIST DEPTH PRICE |
|--------------------------------------|
|--------------------------------------|

ABS & PVC Bath Wastes Standard to Testable Kit



| WOTEST-K | Test Cap Kit | \$11.06 |
|----------|--------------|---------|
| | | |

ABS Offset Bath Wastes Standard Rough-in



| 6040RI-HK | Half Kit - (Less Pipe, Less Tee) | | \$22.77 |
|-----------|----------------------------------|-----|---------|
| 6040RI-K | Full Kit - (Less Pipe, With Tee) | | \$23.95 |
| 6040RI-16 | Complete - (With Pipe & Tee) | 16" | \$30.53 |
| 6040RI-20 | Complete - (With Pipe & Tee) | 20" | \$32.96 |



ABS Offset Bath Wastes Testable Rough-in



| tiii waataa raataan | 5 1 10 a g 11 111 | | |
|---------------------|----------------------------------|-----|---------|
| 7030TDRI-HK | Half Kit - (Less Pipe, Less Tee) | | \$32.65 |
| 7030TDRI-K | Full Kit - (Less Pipe, With Tee) | | \$33.83 |
| 7030TDRI-16 | Complete - (With Pipe & Tee) | 16" | \$40.41 |
| 7030TDRI-20 | Complete - (With Pipe & Tee) | 20" | \$42.85 |



ABS Offset Bath Wastes Testable Rough-in with 3/4" Condensate Connector



| 7035TDRI-HK | Half Kit - (Less Pipe, Less Tee) | | \$34.28 |
|-------------|----------------------------------|-----|---------|
| 7035TDRI-K | Full Kit - (Less Pipe, With Tee) | | \$35.52 |
| 7035TDRI-16 | Complete - (With Pipe & Tee) | 16" | \$42.43 |
| 7035TDRI-20 | Complete - (With Pipe & Tee) | 20" | \$44.98 |



20"

\$50.30

Section 05 - WASTE & OVERFLOW - ABS

73DTDRI-20

Standard & Testable Bath Waste Rough-in and Trim Program

Rough-ins (Trim Kit required)

| | PART # | KIT TYPE | TUB DEPTH | LIST PRICE |
|---------------|--------------------|------------------------------------|--------------|---------------|
| ABS Direct Ba | ath Wastes Standar | d Rough-in | | |
| | 64DRI-HK | Half Kit - (Less Pipe, Less Elbow) | | \$25.58 |
| | 64DRI-K | Full Kit - (Less Pipe, With Elbow) | | \$26.93 |
| | 64DRI-16 | Complete - (With Pipe & Elbow) | 16" | \$37.49 |
| | 64DRI-20 | Complete - (With Pipe & Elbow) | 20" | \$40.43 |



ABS Direct Bath Wastes Testable Rough-in 73DTDRI-HK Half Kit - (Less Pipe, Less Elbow) \$35.45 73DTDRI-K Full Kit - (Less Pipe, With Elbow) \$36.81 73DTDRI-16 Complete - (With Pipe & Elbow) 16" \$47.38

Complete - (With Pipe & Elbow)



| ABS Direct Bath Wastes Testable Rough-in with 3/4" Condensate Connector | | | | |
|---|------------|------------------------------------|-----|---------|
| | 75DTDRI-HK | Half Kit - (Less Pipe, Less Elbow) | | \$37.22 |
| | 75DTDRI-K | Full Kit - (Less Pipe, With Elbow) | | \$38.65 |
| • | 75DTDRI-16 | Complete - (With Pipe & Elbow) | 16" | \$49.74 |
| | 75DTDRI-20 | Complete - (With Pipe & Elbow) | 20" | \$52.82 |







Section 05 - WASTE & OVERFLOW - PVC

Standard & Testable Bath Waste Rough-in and Trim Program

Rough-ins (Trim Kit required)

| PART# | KIT TYPE | TUB DEPTH | LIST PRICE | | |
|--|----------|--------------|---------------|--|--|
| DVC Offeet Bath Wastes Standard Bough-in | | | | | |

PVC Offset Bath Wastes Standard Rough-in



| | <u> </u> | | |
|-----------|----------------------------------|-----|---------|
| 5121RI-HK | Half Kit - (Less Pipe, Less Tee) | | \$22.77 |
| 5121RI-K | Full Kit - (Less Pipe, With Tee) | | \$23.95 |
| 5121RI-16 | Complete - (With Pipe & Tee) | 16" | \$30.53 |
| 5121RI-20 | Complete - (With Pipe & Tee) | 20" | \$32.96 |



PVC Offset Bath Wastes Testable Rough-in



| 5121TDRI-HK Half Kit - (Less Pipe, Less Tee) | | | \$32.65 |
|--|----------------------------------|-----|---------|
| 5121TDRI-K | Full Kit - (Less Pipe, With Tee) | | \$33.83 |
| 5121TDRI-16 | Complete - (With Pipe & Tee) | 16" | \$40.41 |
| 5121TDRI-20 | Complete - (With Pipe & Tee) | 20" | \$42.85 |



PVC Offset Bath Wastes Testable Rough-in with 3/4" Condensate Connector



| 5125TDRI-HK | Half Kit - (Less Pipe, Less Tee) | | \$34.28 | | |
|-------------|----------------------------------|-----|---------|--|--|
| 5125TDRI-K | Full Kit - (Less Pipe, With Tee) | | \$35.52 | | |
| 5125TDRI-16 | Complete - (With Pipe & Tee) | 16" | \$42.43 | | |
| 5125TDRI-20 | Complete - (With Pipe & Tee) | 20" | \$44.98 | | |



+OSb

Section 05 - WASTE & OVERFLOW - PVC

Standard & Testable Bath Waste Rough-in and Trim Program

Rough-ins (Trim Kit required)

| | PART # | KIT TYPE | TUB DEPTH | LIST PRICE |
|---------------|-------------------|------------------------------------|--------------|---------------|
| PVC Direct Ba | th Wastes Standar | d Rough-in | | |
| <u> </u> | 52DRI-HK | Half Kit - (Less Pipe, Less Elbow) | | \$25.58 |
| | 52DRI-K | Full Kit - (Less Pipe, With Elbow) | | \$26.93 |
| | 52DRI-16 | Complete - (With Pipe & Elbow) | 16" | \$37.49 |
| | 52DRI-20 | Complete - (With Pipe & Elbow) | 20" | \$40.43 |



PVC Direct Bath Wastes Testable Rough-in



| 52DTDRI-HK | Half Kit - (Less Pipe, Less Elbow) | | \$35.45 |
|------------|------------------------------------|-----|---------|
| 52DTDRI-K | Full Kit - (Less Pipe, With Elbow) | | \$36.81 |
| 52DTDRI-16 | Complete - (With Pipe & Elbow) | 16" | \$47.38 |
| 52DTDRI-20 | Complete - (With Pipe & Elbow) | 20" | \$50.30 |



| PVC Direct Bath Wastes Testable Rough-in with 3/4" Condensate Connector | | | | | |
|---|------------|------------------------------------|-----|---------|--|
| | 55DTDRI-HK | Half Kit - (Less Pipe, Less Elbow) | | \$37.22 | |
| | 55DTDRI-K | Full Kit - (Less Pipe, With Elbow) | | \$38.65 | |
| | 55DTDRI-16 | Complete - (With Pipe & Elbow) | 16" | \$49.74 | |
| | 55DTDRI-20 | Complete - (With Pipe & Elbow) | 20" | \$52.82 | |





Effective April 1, 2025

Section 05 - WASTE & OVERFLOW - Brass

Standard & Testable Bath Waste Rough-in and Trim Program

Rough-ins (Trim Kit required)

|--|

Brass Offset Bath Wastes Standard Rough-in



| ath wastes Standard Rough-in | | | | | | | |
|------------------------------|----------|----|-----|----------|--|--|--|
| 3147RI-16 | Rough-in | 17 | 16" | \$173.47 | | | |
| 3147RI-20 | Rough-in | 17 | 20" | \$185.42 | | | |

Brass Offset Bath Wastes Testable Rough-in



| | Jani Habibb i botas | | | | |
|---|---------------------|----------|----|-----|----------|
| 1 | 3147TDRI-16 | Rough-in | 17 | 16" | \$232.21 |
| l | 3147TDRI-20 | Rough-in | 17 | 20" | \$262.26 |



Section 05 - WASTE & OVERFLOW - Brass

Standard & Testable Bath Waste Rough-in and Trim Program

Rough-ins (Trim Kit required)

| | PART # | KIT TYPE | GAUGE | TUB DEPTH | LIST PRICE |
|----------------|--------------------|--------------|-------|--------------|---------------|
| Brass Direct E | Bath Wastes Standa | ard Rough-in | | | |
| | 314DRI-16 | Rough-in | 20 | 16" | \$154.37 |
| | 314DRI-20 | Rough-in | 20 | 20" | \$188.67 |



| irect | Bath Wastes Testab | le Rough-in | | | |
|-------|--------------------|-------------|----|-----|----------|
| | 314DTDRI-16 | Rough-in | 20 | 16" | \$171.53 |
| | 314DTDBI-20 | Bough-in | 20 | 20" | \$209.42 |



Section 05 - WASTE & OVERFLOW

Standard & Testable Bath Waste Rough-in and Trim Program

| BELL | SQUARE | ROUND | FINISH | LIST PRICE |
|------|--------|-------|--------|---------------|
| | | | | |

Plastic Trim Kits for Bath Waste Rough-ins

| Clicker® Closure with Plastic SLIDEON™ Faceplate | | | | | | | | | |
|---|----------------------|-----------------|------------|---------------------|---------|--|--|--|--|
| | TR00Q-CP | TR01Q-CP | TR02Q-CP | Chrome Plated | \$18.08 | | | | |
| | TR00Q-BCP | TR01Q-BCP | TR02Q-BCP | Brass Chrome Plated | \$25.19 | | | | |
| | TR00Q-BN | TR01Q-BN | TR02Q-BN | Brushed Nickel | \$68.70 | | | | |
| | TR00Q-MBL | TR01Q-MBL | TR02Q-MBL | Matte Black | \$68.70 | | | | |
| | TR00Q-POLN | TR01Q-POLN | TR02Q-POLN | Polished Nickel | \$68.70 | | | | |
| | TR00Q-VB | TR01Q-VB | TR02Q-VB | Venetian Bronze | \$68.70 | | | | |
| | TR00Q-W | TR01Q-W | TR02Q-W | White | \$68.70 | | | | |
| Lift & Turn Closure with Plastic SLIDEON™ Faceplate | | | | | | | | | |
| | TR00LZ-CP | TR01LZ-CP | TR02LZ-CP | Chrome Plated | \$18.08 | | | | |
| | TR00LZ-BN | TR01LZ-BN | TR02LZ-BN | Brushed Nickel | \$68.70 | | | | |
| | TR00LZ-MBL | TR01LZ-MBL | TR02LZ-MBL | Matte Black | \$68.70 | | | | |
| | TR00LZ-VB | TR01LZ-VB | TR02LZ-VB | Venetian Bronze | \$68.70 | | | | |
| Plug & Chain | Closure with Plasti | ic SLIDEON™ Fac | eplate | | | | | | |
| | TR00CS-CP | TR01CS-CP | TR02CS-CP | Chrome Plated | \$12.07 | | | | |
| Tip-Toe Closu | re with Plastic SLI | DEON™ Faceplate | 9 | | | | | | |
| | TR00TIP-CP | TR01TIP-CP | TR02TIP-CP | Chrome Plated | \$17.04 | | | | |
| TWIRL™ Clos | sure with Plastic SL | .IDEON™ Facepla | te | | | | | | |
| | TR00T-CP | TR01T-CP | TR02T-CP | Chrome Plated | \$23.05 | | | | |
| | | | | · | | | | | |

+OSb

Section 05 - WASTE & OVERFLOW

Standard & Testable Bath Waste Rough-in and Trim Program

| BELL | SQUARE | ROUND | FINISH | LIST PRICE |
|------|--------|-------|--------|---------------|
| | | | | |

Brass Trim Kits for Bath Waste Rough-ins

| Clicker® Closure with Brass SLIDEON™ Faceplate | | | | | | | | | |
|--|---------------------|-----------------|-------------------------|---------------------|----------|--|--|--|--|
| | TRB00Q-BCP | TRB01Q-BCP | TRB02Q-BCP | Brass Chrome Plated | \$131.38 | | | | |
| | TRB00Q-BG | TRB01Q-BG | TRB02Q-BG | Brushed Gold | \$170.74 | | | | |
| | TRB00Q-BN | TRB01Q-BN | TRB02Q-BN | Brushed Nickel | \$170.74 | | | | |
| | TRB00Q-LB | N/A | TRB02Q-LB | Luxe Bronze | \$170.74 | | | | |
| | TRB00Q-MBL | TRB01Q-MBL | TRB02Q-MBL | Matte Black | \$170.74 | | | | |
| | TRB00Q-POLN | TRB01Q-POLN | TRB02Q-POLN | Polished Nickel | \$170.74 | | | | |
| | TRB00Q-VB | TRB01Q-VB | TRB02Q-VB | Venetian Bronze | \$170.74 | | | | |
| Clicker® Clos | sure with Brass SLI | DEON™ Faceplate | w/Strainer Cover | | | | | | |
| | TRB00Q-BG-R | TRB01Q-BG-R | TRB02Q-BG-R | Brushed Gold | \$179.58 | | | | |
| | TRB00Q-BN-R | TRB01Q-BN-R | TRB02Q-BN-R | Brushed Nickel | \$179.58 | | | | |
| | TRB00Q-LB-R | N/A | TRB02Q-LB-R Luxe Bronze | | \$179.58 | | | | |
| | TRB00Q-MBL-R | TRB01Q-MBL-R | TRB02Q-MBL-R | Matte Black | \$179.58 | | | | |
| | TRB00Q-VB-R | TRB01Q-VB-R | TRB02Q-VB-R | Venetian Bronze | \$179.58 | | | | |
| Lift & Turn Cl | osure with Brass S | LIDEON™ Facepla | ate | | | | | | |
| | TRB00LZ-BCP | TRB01LZ-BCP | TRB02LZ-BCP | Chrome Plated | \$131.38 | | | | |
| | TRB00LZ-BN | TRB01LZ-BN | TRB02LZ-BN | Brushed Nickel | \$170.74 | | | | |
| | TRB00LZ-MBL | TRB01LZ-MBL | TRB02LZ-MBL | Matte Black | \$170.74 | | | | |
| | TRB00LZ-VB | TRB01LZ-VB | TRB02LZ-VB | Venetian Bronze | \$170.74 | | | | |
| Lift & Turn Cl | osure with Brass S | LIDEON™ Facepla | ate w/Strainer Cove | r | | | | | |
| | TRB00LZ-BN-R | TRB01LZ-BN-R | TRB02LZ-BN-R | Brushed Nickel | \$179.58 | | | | |
| | TRB00LZ-MBL-R | TRB01LZ-MBL-R | TRB02LZ-MBL-R | Matte Black | \$179.58 | | | | |
| | TRB00LZ-VB-R | TRB01LZ-VB-R | TRB02LZ-VB-R | Venetian Bronze | \$179.58 | | | | |
| | | | | | | | | | |



Section 05 - WASTE & OVERFLOW - SPECIALTY

| | PART # | CLOSURE | STYLE | TUB DEPTH | FINISH | LIST PRICE |
|---------------|------------------|--------------|--------|--------------|----------------------|---------------|
| Fill & Drain® | | | | | | |
| | 360-5FDQ-20BCP | Clicker® | Offset | 20" | Brass Chrome Plated | \$724.03 |
| | 360-5FDQ-20BN | Clicker® | Offset | 20" | Brushed Nickel | \$892.63 |
| | 360-5FDQ-20MBL | Clicker® | Offset | 20" | Matte Black | \$892.63 |
| | 360-5FDQ-20POLN | Clicker® | Offset | 20" | Polished Nickel | \$892.63 |
| | 360-5FDQ-20VB | Clicker® | Offset | 20" | Venetian Bronze | \$892.63 |
| | 360-5FDQ-27BCP | Clicker® | Offset | 27" | Brass Chrome Plated | \$743.53 |
| | 360-5FDQ-27BN | Clicker® | Offset | 27" | Brushed Nickel | \$911.99 |
| | 360-5FDQ-27MBL | Clicker® | Offset | 27" | Matte Black | \$911.99 |
| | 360-5FDQ-27POLN | Clicker® | Offset | 27" | Polished Nickel | \$911.99 |
| | 360-5FDQ-27VB | Clicker® | Offset | 27" | Venetian Bronze | \$911.99 |
| | 360D-5FDQ-20BCP | Clicker® | Direct | 20" | Brass Chrome Plated | \$760.23 |
| | 360-5FDET-27BCP | Euro Tip-Toe | Offset | 27" | Brass Chrome Plated | \$747.53 |
| | 360-5FDET-27BN | Euro Tip-Toe | Offset | 27" | Brushed Nickel | \$911.99 |
| | 360-5FDET-27POLN | Euro Tip-Toe | Offset | 27" | Polished Nickel | \$911.99 |
| | 360-5FDET-27VB | Euro Tip-Toe | Offset | 27" | Venetian Bronze | \$911.99 |
| | 360-5FDTIP-27CP | Tip-Toe | Offset | 27" | Chrome Plated | \$755.81 |
| Claw Foot St | yle (Exposed) | | | | | |
| | 309Q-HPC | Clicker® | Offset | 20" | High Polished Chrome | \$496.94 |
| | 309Q-BN-L | Clicker® | Offset | 20" | Brushed Nickel | \$893.63 |
| | 309DQ-CP | Clicker® | Direct | 20" | Chrome Plated | \$380.44 |
| | 309L-HPC | Lift & Turn | Offset | 20" | High Polished Chrome | \$496.94 |
| | 309CS-HPC | Plug & Chain | Offset | 20" | High Polished Chrome | \$382.56 |
| | 309CS-BN | Plug & Chain | Offset | 20" | Brushed Nickel | \$788.39 |
| | 309DCS-CP | Plug & Chain | Direct | 20" | Chrome Plated | \$337.32 |



Section 05 - WASTE & OVERFLOW - Trip Lever

| | PART # | GAUGE | STYLE | FINISH | TUB DEPTH | LIST PRICE | | |
|--|---------------|-------|--------|---------------|--------------|---------------|--|--|
| Brass Bath Wastes w/Trip Lever Mechanism | | | | | | | | |
| | 314TRIP-16CP | 20GA | Offset | Chrome Plated | 16" | \$182.40 | | |
| | 3147TRIP-24CP | 17GA | Offset | Chrome Plated | 24" | \$222.63 | | |



| Brass Bath Wa | astes w/Trip Lever Mech | hanism Rou | ugh-ins | | |
|---------------|-------------------------|------------|---------|-----|----------|
| | 314TRIPRI-16 | 20GA | Offset | 16" | \$162.46 |
| | 21/77 DIDDI 2/ | 170 4 | Officet | 24" | ¢202.06 |



| | PART # FINISH | | | | |
|--------------|-----------------|-----------------|----------|--|--|
| Trip Lever M | lechanism Trims | | | | |
| | TRB02TRIP-CP | Chrome Plated | \$24.26 | | |
| | TRB02TRIP-BN | Brushed Nickel | \$79.92 | | |
| | TRB02TRIP-MBL | Matte Black | \$100.73 | | |
| | TRB02TRIP-POLN | Polished Nickel | \$100.73 | | |



US04-25LPG Effective April 1, 2025 Section 05 - WASTE & OVERFLOW Integral Bath Tub / Waste Only Drain

| | PART# | STRAINER HEIGHT | WASTE FITTING HEIGHT | CLOSURE | FINISH | LIST PRICE |
|--------------|------------------|--------------------|----------------------------|----------|---------------------|---------------|
| ABS Integral | Bath Tub Drain | Assemblies (| With Overfl | ow) | | |
| | 600Q-CP | 2-1/8" | 3-3/8" | Clicker® | Chrome Plated | \$71.70 |
| | 600Q-BCP | 2-1/8" | 3-3/8" | Clicker® | Brass Chrome Plated | \$80.50 |
| | 600Q-BN | 2-1/8" | 3-3/8" | Clicker® | Brushed Nickel | \$108.21 |
| | 600Q-MBL | 2-1/8" | 3-3/8" | Clicker® | Matte Black | \$108.21 |
| | 600Q-MW | 2-1/8" | 3-3/8" | Clicker® | Matte White | \$108.21 |
| | 600Q-POLN | 2-1/8" | 3-3/8" | Clicker® | Polished Nickel | \$108.21 |
| | 600Q-VB | 2-1/8" | 3-3/8" | Clicker® | Venetian Bronze | \$108.21 |
| 1 | 600Q-W | 2-1/8" | 3-3/8" | Clicker® | White | \$108.21 |
| | 600Q-BG | 2-1/8" | 3-3/8" | Clicker® | Brushed Gold | \$168.87 |
| | 600Q-LB | 2-1/8" | 3-3/8" | Clicker® | Luxe Bronze | \$168.87 |
| | 601Q-BCP | 2-3/8" | 3-3/8" | Clicker® | Brass Chrome Plated | \$80.50 |
| | 601Q-BN | 2-3/8" | 3-3/8" | Clicker® | Brushed Nickel | \$108.21 |
| | 601Q-MBL | 2-3/8" | 3-3/8" | Clicker® | Matte Black | \$108.21 |
| | 601Q-MW | 2-3/8" | 3-3/8" | Clicker® | Matte White | \$108.21 |
| | 601Q-POLN | 2-3/8" | 3-3/8" | Clicker® | Polished Nickel | \$108.21 |
| | 601Q-VB | 2-3/8" | 3-3/8" | Clicker® | Venetian Bronze | \$108.21 |
| | 601Q-W | 2-3/8" | 3-3/8" | Clicker® | White | \$108.21 |
| | 601Q-BG | 2-3/8" | 3-3/8" | Clicker® | Brushed Gold | \$168.87 |
| | 601Q-LB | 2-3/8" | 3-3/8" | Clicker® | Luxe Bronze | \$168.87 |
| | 600T-BCP | 2-1/8" | 3-3/8" | Twirl™ | Brass Chrome Plated | \$80.50 |
| | 600T-BN | 2-1/8" | 3-3/8" | Twirl™ | Brushed Nickel | \$108.21 |
| | 601T-BCP | 2-3/8" | 3-3/8" | Twirl™ | Brass Chrome Plated | \$80.50 |
| | 601T-BN | 2-3/8" | 3-3/8" | Twirl™ | Brushed Nickel | \$108.21 |
| ABS Bath Wa | ste Only Drain A | Assemblies (\ | Without Ove | erflow) | | |
| | 610Q-BCP | 2-1/8" | 3-3/8" | Clicker® | Brass Chrome Plated | \$80.50 |
| | 610Q-BN | 2-1/8" | 3-3/8" | Clicker® | Brushed Nickel | \$108.21 |
| | 610Q-MBL | 2-1/8" | 3-3/8" | Clicker® | Matte Black | \$108.21 |
| | 610Q-MW | 2-1/8" | 3-3/8" | Clicker® | Matte White | \$108.21 |
| | 610Q-POLN | 2-1/8" | 3-3/8" | Clicker® | Polished Nickel | \$108.21 |
| | 610Q-VB | 2-1/8" | 3-3/8" | Clicker® | Venetian Bronze | \$108.21 |
| | 610Q-W | 2-1/8" | 3-3/8" | Clicker® | White | \$108.21 |
| 1 | 610Q-BG | 2-1/8" | 3-3/8" | Clicker® | Brushed Gold | \$168.87 |
| | 610Q-LB | 2-1/8" | 3-3/8" | Clicker® | Luxe Bronze | \$168.87 |



| | PART# | STRAINER HEIGHT | WASTE FITTING HEIGHT | CLOSURE | FINISH | LIST PRICE |
|----------------|------------------|--------------------|----------------------------|----------|---------------------|---------------|
| PVC Integral I | Bath Tub Drain | Assemblies (| With Overfl | ow) | | |
| | 500Q-CP | 2-1/8" | 2-9/16" | Clicker® | Chrome Plated | \$71.70 |
| | 500Q-BCP | 2-1/8" | 2-9/16" | Clicker® | Brass Chrome Plated | \$80.50 |
| | 500Q-BN | 2-1/8" | 2-9/16" | Clicker® | Brushed Nickel | \$108.21 |
| | 500Q-MBL | 2-1/8" | 2-9/16" | Clicker® | Matte Black | \$108.21 |
| | 500Q-MW | 2-1/8" | 2-9/16" | Clicker® | Matte White | \$108.21 |
| | 500Q-POLN | 2-1/8" | 2-9/16" | Clicker® | Polished Nickel | \$108.21 |
| | 500Q-VB | 2-1/8" | 2-9/16" | Clicker® | Venetian Bronze | \$108.21 |
| | 500Q-W | 2-1/8" | 2-9/16" | Clicker® | White | \$108.21 |
| | 500Q-BG | 2-1/8" | 2-9/16" | Clicker® | Brushed Gold | \$168.87 |
| | 500Q-LB | 2-1/8" | 2-9/16" | Clicker® | Luxe Bronze | \$168.87 |
| | 501Q-BCP | 2-3/8" | 2-9/16" | Clicker® | Brass Chrome Plated | \$80.50 |
| | 501Q-BN | 2-3/8" | 2-9/16" | Clicker® | Brushed Nickel | \$108.21 |
| | 501Q-MBL | 2-3/8" | 2-9/16" | Clicker® | Matte Black | \$108.21 |
| | 501Q-MW | 2-3/8" | 2-9/16" | Clicker® | Matte White | \$108.21 |
| | 501Q-POLN | 2-3/8" | 2-9/16" | Clicker® | Polished Nickel | \$108.21 |
| | 501Q-VB | 2-3/8" | 2-9/16" | Clicker® | Venetian Bronze | \$108.21 |
| | 501Q-W | 2-3/8" | 2-9/16" | Clicker® | White | \$108.21 |
| | 501Q-BG | 2-3/8" | 2-9/16" | Clicker® | Brushed Gold | \$168.87 |
| | 501Q-LB | 2-3/8" | 2-9/16" | Clicker® | Luxe Bronze | \$168.87 |
| | 500T-BCP | 2-1/8" | 2-9/16" | Twirl™ | Brass Chrome Plated | \$80.50 |
| | 500T-BN | 2-1/8" | 2-9/16" | Twirl™ | Brushed Nickel | \$108.21 |
| | 501T-BCP | 2-3/8" | 2-9/16" | Twirl™ | Brass Chrome Plated | \$80.50 |
| | 501T-BN | 2-3/8" | 2-9/16" | Twirl™ | Brushed Nickel | \$108.21 |
| PVC Bath Was | ste Only Drain A | ssemblies (\ | Without Ove | erflow) | | |
| | 510Q-BCP | 2-1/8" | 2-9/16" | Clicker® | Brass Chrome Plated | \$80.50 |
| | 510Q-BN | 2-1/8" | 2-9/16" | Clicker® | Brushed Nickel | \$108.21 |
| | 510Q-MBL | 2-1/8" | 2-9/16" | Clicker® | Matte Black | \$108.21 |
| | 510Q-MW | 2-1/8" | 2-9/16" | Clicker® | Matte White | \$108.21 |
| | 510Q-POLN | 2-1/8" | 2-9/16" | Clicker® | Polished Nickel | \$108.21 |
| | 510Q-VB | 2-1/8" | 2-9/16" | Clicker® | Venetian Bronze | \$108.21 |
| | 510Q-W | 2-1/8" | 2-9/16" | Clicker® | White | \$108.21 |
| 100 | 510Q-BG | 2-1/8" | 2-9/16" | Clicker® | Brushed Gold | \$168.87 |
| | 510Q-LB | 2-1/8" | 2-9/16" | Clicker® | Luxe Bronze | \$168.87 |

US04-25LPG Effective April 1, 2025 Section 05 - WASTE & OVERFLOW

Integral Bath Tub / Waste Only Drain

| | PART# | STRAINER HEIGHT | WASTE FITTING HEIGHT | CLOSURE | FINISH | LIST PRICE |
|----------------|----------------|--------------------|----------------------------|----------|---------------------|---------------|
| Brass Integral | Bath Tub Drain | Assemblies | (With Over | flow) | | |
| | 302Q-BCP | 2-1/8" | 1-5/8" | Clicker® | Brass Chrome Plated | \$136.96 |
| | 302Q-BN | 2-1/8" | 1-5/8" | Clicker® | Brushed Nickel | \$167.61 |
| | 302Q-MBL | 2-1/8" | 1-5/8" | Clicker® | Matte Black | \$167.61 |
| | 302Q-MW | 2-1/8" | 1-5/8" | Clicker® | Matte White | \$167.61 |
| | 302Q-POLN | 2-1/8" | 1-5/8" | Clicker® | Polished Nickel | \$167.61 |
| 1.7 | 302Q-VB | 2-1/8" | 1-5/8" | Clicker® | Venetian Bronze | \$167.61 |
| | 302Q-W | 2-1/8" | 1-5/8" | Clicker® | White | \$167.61 |
| | 302Q-BG | 2-1/8" | 1-5/8" | Clicker® | Brushed Gold | \$231.88 |
| | 302Q-LB | 2-1/8" | 1-5/8" | Clicker® | Luxe Bronze | \$231.88 |
| | 300Q-BCP | 2-1/8" | 2-3/8" | Clicker® | Brass Chrome Plated | \$136.96 |
| | 300Q-BN | 2-1/8" | 2-3/8" | Clicker® | Brushed Nickel | \$167.61 |
| | 300Q-MBL | 2-1/8" | 2-3/8" | Clicker® | Matte Black | \$167.61 |
| | 300Q-MW | 2-1/8" | 2-3/8" | Clicker® | Matte White | \$167.61 |
| | 300Q-POLN | 2-1/8" | 2-3/8" | Clicker® | Polished Nickel | \$167.61 |
| | 300Q-VB | 2-1/8" | 2-3/8" | Clicker® | Venetian Bronze | \$167.61 |
| | 300Q-W | 2-1/8" | 2-3/8" | Clicker® | White | \$167.61 |
| | 300Q-BG | 2-1/8" | 2-3/8" | Clicker® | Brushed Gold | \$231.88 |
| | 300Q-LB | 2-1/8" | 2-3/8" | Clicker® | Luxe Bronze | \$231.88 |
| | 301Q-BCP | 2-3/8" | 2-3/8" | Clicker® | Brass Chrome Plated | \$136.96 |
| | 301Q-BN | 2-3/8" | 2-3/8" | Clicker® | Brushed Nickel | \$167.61 |
| | 301Q-MBL | 2-3/8" | 2-3/8" | Clicker® | Matte Black | \$167.61 |
| | 301Q-MW | 2-3/8" | 2-3/8" | Clicker® | Matte White | \$167.61 |
| | 301Q-POLN | 2-3/8" | 2-3/8" | Clicker® | Polished Nickel | \$167.61 |
| | 301Q-VB | 2-3/8" | 2-3/8" | Clicker® | Venetian Bronze | \$167.61 |
| | 301Q-W | 2-3/8" | 2-3/8" | Clicker® | White | \$167.61 |
| | 301Q-BG | 2-3/8" | 2-3/8" | Clicker® | Brushed Gold | \$185.50 |
| | 301Q-LB | 2-3/8" | 2-3/8" | Clicker® | Luxe Bronze | \$231.88 |
| | 302T-BCP | 2-1/8" | 1-5/8" | Twirl™ | Brass Chrome Plated | \$105.67 |
| | 300T-BCP | 2-1/8" | 2-3/8" | Twirl™ | Brass Chrome Plated | \$132.09 |
| | 301T-BCP | 2-3/8" | 2-3/8" | Twirl™ | Brass Chrome Plated | \$132.09 |
| | 301T-BN | 2-3/8" | 2-3/8" | Twirl™ | Brushed Nickel | \$174.65 |



| | PART# | STRAINER HEIGHT | WASTE FITTING HEIGHT | CLOSURE | FINISH | LIST PRICE |
|--------------|-----------------|--------------------|----------------------------|----------|---------------------|---------------|
| Brass Bath W | aste Only Drain | Assemblies | (Without O | verflow) | | |
| | 312Q-BCP | 2-1/8" | 1-5/8" | Clicker® | Brass Chrome Plated | \$141.94 |
| | 312Q-BN | 2-1/8" | 1-5/8" | Clicker® | Brushed Nickel | \$173.71 |
| | 312Q-MBL | 2-1/8" | 1-5/8" | Clicker® | Matte Black | \$173.71 |
| | 312Q-MW | 2-1/8" | 1-5/8" | Clicker® | Matte White | \$173.71 |
| | 312Q-POLN | 2-1/8" | 1-5/8" | Clicker® | Polished Nickel | \$173.71 |
| | 312Q-VB | 2-1/8" | 1-5/8" | Clicker® | Venetian Bronze | \$173.71 |
| | 312Q-W | 2-1/8" | 1-5/8" | Clicker® | White | \$173.71 |
| | 312Q-BG | 2-1/8" | 1-5/8" | Clicker® | Brushed Gold | \$231.88 |
| | 312Q-LB | 2-1/8" | 1-5/8" | Clicker® | Luxe Bronze | \$231.88 |
| | 310Q-BCP | 2-1/8" | 2-3/8" | Clicker® | Brass Chrome Plated | \$141.94 |
| | 310Q-BN | 2-1/8" | 2-3/8" | Clicker® | Brushed Nickel | \$173.71 |
| | 310Q-MBL | 2-1/8" | 2-3/8" | Clicker® | Matte Black | \$173.71 |
| | 310Q-MW | 2-1/8" | 2-3/8" | Clicker® | Matte White | \$173.71 |
| | 310Q-POLN | 2-1/8" | 2-3/8" | Clicker® | Polished Nickel | \$173.71 |
| | 310Q-VB | 2-1/8" | 2-3/8" | Clicker® | Venetian Bronze | \$173.71 |
| | 310Q-W | 2-1/8" | 2-3/8" | Clicker® | White | \$173.71 |
| | 310Q-BG | 2-1/8" | 2-3/8" | Clicker® | Brushed Gold | \$231.88 |
| | 310Q-LB | 2-1/8" | 2-3/8" | Clicker® | Luxe Bronze | \$231.88 |

US04-25LPG

Effective April 1, 2025

Section 05 - WASTE & OVERFLOW **Universal Trim Kit**

| Bell | Square | Round | FINISH | LIST PRICE |
|------|--------|-------|--------|---------------|
| | | | | |

Universal W/O Retrofit Kits - Plastic

| URTK00Q-CP | URTK01Q-CP | URTK02Q-CP | Chrome Plated | \$54.05 |
|--------------|--------------|--------------|---------------------|---------|
| URTK00Q-BCP | URTK01Q-BCP | URTK02Q-BCP | Brass Chrome Plated | \$62.21 |
| URTK00Q-BN | URTK01Q-BN | URTK02Q-BN | Brushed Nickel | \$71.17 |
| URTK00Q-MBL | URTK01Q-MBL | URTK02Q-MBL | Matte Black | \$71.17 |
| URTK00Q-POLN | URTK01Q-POLN | URTK02Q-POLN | Polished Nickel | \$71.17 |
| URTK00Q-VB | URTK01Q-VB | URTK02Q-VB | Venetian Bronze | \$71.17 |
| URTK00Q-W | URTK01Q-W | URTK02Q-W | White | \$71.17 |

Universal W/O Retrofit Kits - Brass

| URTKB00Q-B0 | URTKB01Q-BG | URTKB02Q-BG | Brushed Gold | \$153.84 |
|-------------|-------------|-------------|--------------|----------|
| URTKB00Q-LE | N/A | URTKB02Q-LB | Luxe Bronze | \$153.84 |

OR

KITS INCLUDE

- 1. SlideOn™ Face Plate
- 2. Euro Clicker® Closure Top
- 3. Small (1/4"-20) Clicker® Stem
- 4. Large (5/16") Clicker® Stem
- 5. Extra-Large (3/8") Clicker® Stem
- 6. Universal Tie Plate
- 7. Spin-on Tie Plate
- 8. 2 Screws



BELL (00)



SQUARE



ROUND OR (02)



















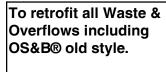




(01)









| DADT# | DECODIDEION | LIST |
|------------------|---|----------------------|
| PART # | DESCRIPTION | PRICE |
| 309CP | 1-1/2" CP 3 WAY SLIP TEE, L/NW | \$21.08 |
| 311-K | BRASS W/O TEE W/NUTS, W & TLPC | \$34.53 |
| 311-S | BRASS W/O TEE SWEAT | \$23.73 |
| 314DC-I20-GSKT | GASKET PACKAGE FOR 314DC-20XX | NLA |
| 314DC-RKIT | REPAIR KIT FOR 314DC | \$54.04 |
| 316-L | BRASS WASTE ELBOW - LARGE | \$23.55 |
| 316-S | BRASS WASTE ELBOW - SMALL | \$18.15 |
| 316-S-10 | BRASS WASTE ELBOW W/10" TUBE | \$37.82 |
| 316-S-16 | BRASS WASTE EL W/16" TUBE | \$45.05 |
| 316-S-5 | BRASS WASTE EL W/5" TUBE | \$29.65 |
| 316-S-7 | SMALL WASTE ELBOW & TUBE | \$30.38 |
| 316-S-9 | BRASS WASTE EL W/9" TUBE | \$39.04 |
| 317-L | DIRECT DRAIN WASTE TEE | \$36.88 |
| 319 | STRAIGHT WASTE FITTING - LRG | \$30.48 |
| 320-XL | 3/8" PUSH/PULL POST | \$8.01 |
| 320BN | W/O PUSH-PULL CARTRIDGE | \$42.74 |
| 320BN-S | W/O PUSH-PULL CARTRIDGE W/O PUSH/PULL CARTRIDGE | \$42.74 |
| 320CP-L | W/O PUSH/PULL CARTRIDGE W/O PUSH/PULL CARTRIDGE | \$29.87 |
| 320CP-S | W/O PUSH/PULL CARTRIDGE W/O PUSH/PULL CARTRIDGE | \$32.07 |
| 320CP-XL | 1 HOLE DAISY FACEPLATE & SCREW | \$32.07 |
| 322-BN | | \$50.18 |
| 322-CP | 1 HOLE DAISY FACEPLATE & SCREW 2 HOLE FACE PLATE & SCREWS | \$19.12 |
| 324CP | BRASS SLIDE ON BELL CP F PLATE | \$13.68 |
| 3250 | BRASS SLIDE ON BELL BG F PLATE | \$66.98 |
| 3250BG | BRASS SLIDE ON BELL BN F PLATE | \$106.21 |
| 3250BN 3250LB | BRASS SLIDE ON BELL BN F PLATE | \$106.21 |
| 3250MBL | BRASS SLIDE ON BELL MBL F PLATE | NLA 0106.01 |
| 3250POLN | BRASS SLIDE ON BELL POLN F PLATE | \$106.21 |
| 3250VB | BRASS SLIDE ON BELL VB F PLATE | \$106.21 \$106.21 |
| 3251 | BRASS SLIDE ON SQR CP F- PLATE | \$53.59 |
| 3251BG | BRASS SLIDE ON SQR BG F-PLATE | \$106.21 |
| 3251BN | BRASS SLIDE ON SQR BN F-PLATE | \$106.21 |
| 3251LB | BRASS SLIDE ON SQR LB F-PLATE | NLA |
| 3251MBL | BRASS SLIDE ON SQR MBL F-PLATE | \$132.75 |
| 3251POLN | BRASS SQR POLN F-PLATE | \$106.21 |
| 3251VB | BRASS SLIDE ON SQR VB F- PLATE | NLA |
| 3252 | BRASS SLIDE ON RND CP F PLATE | \$53.59 |
| 3252BG | BRASS SLIDE ON RND BG F PLATE | \$106.21 |
| 3252LB | BRASS SLIDE ON RND LB F PLATE | NLA |
| 3252MBL | BRASS SLIDE ON RND MBL F PLATE | \$106.21 |
| 3252POLN | BRASS SLIDE ON RND F PLATE | \$106.21 |
| 3252VB | BRASS SLIDE ON RND VB F PLATE | \$106.21 |
| 3252W | BRASS SLIDE ON RND W F PLATE | \$106.21 |
| 3255C-3 | BRASS CABLE-DRIVE LEVER | \$6.75 |
| 3256C-BN | BRASS CABLE-DRIVE HANDLE RND | \$86.96 |
| 3256C-CP | BRASS CABLE-DRIVE HANDLE RND | \$63.11 |
| 3256C-POLN | BRASS CABLE-DRIVE HANDLE RND | \$86.96 |
| 3256C-VB | BRASS CABLE-DRIVE HANDLE RND | \$86.96 |
| 3256C-W | BRASS CABLE-DRIVE HANDLE RND | \$106.47 |
| 325C-I-2 | CONTROL HANDLE SET SCREW | \$2.22 |
| 325C-I-BN | CABLE DRIVE HANDLE | \$118.23 |
| 325C-I-CP | CABLE DRIVE HANDLE | \$48.17 |
| 325C-I-POLN | CABLE DRIVE HANDLE | \$118.23 |
| 325C-I-VB | CABLE DRIVE HANDLE | \$118.23 |
| 325C-I-W | CABLE DRIVE HANDLE | \$118.23 |
| 325FD-BN | BRASS FILL & DRAIN CAP | \$226.59 |
| 3261BN | 1 HOLE ZINC FACEPLATE & SCREW | \$48.55 |

| PART # | DESCRIPTION | LIST PRICE |
|------------------------|--|--------------------|
| 3261CP | 1 HOLE ZINC FACEPLATE & SCREW | \$10.62 |
| 326VB | 1 HOLE FACE PLATE & SCREW | NLA |
| 327-K | W/O STD/CP FACE PLATE KIT | NLA |
| 3270 | | |
| 3270BN | SLIDE ON BELL FACE PLATE CSA | \$11.13 \$37.98 |
| 3270MBL | SLIDE ON BELL FACE PLATE CSA | \$37.98 |
| 3270PN | SLIDE ON BELL FACE PLATE CSA | \$37.98 |
| 3270POLN | SLIDE ON BELL FACE PLATE CSA | \$37.98 |
| 3270TIE | PLASTIC TIE PLATE - SLIDE ON | \$4.72 |
| 3270VB | SLIDE ON BELL FACE PLATE CSA | \$37.98 |
| 3270W | SLIDE ON BELL FACE PLATE CSA | \$37.98 |
| 3271 | SLIDE ON SQR CP FACE PLATE CSA | \$11.13 |
| 3271BN | SLIDE ON SQR BN FACE PLATE CSA | \$37.98 |
| 3271MBL | SLIDE ON SQR MBL FACE PLATE CSA | \$37.98 |
| 3271POLN | SLIDE ON SQR POLN F- PLATE CSA | \$37.98 |
| 3271VB | SLIDE ON SQR VB FACE PLATE CSA | \$37.98 |
| 3271W | SLIDE ON SQR W FACE PLATE CSA | \$37.98 |
| 3272 | SLIDE ON RND FACEPLATE CSA | \$11.13 |
| 3272BN | SLIDE ON RND FACEPLATE CSA | \$37.98 |
| 3272MBL | SLIDE ON RND FACEPLATE CSA | \$37.98 |
| 3272POLN | SLIDE ON RND FACEPLATE CSA | \$37.98 |
| 3272VB | SLIDE ON RND FACEPLATE CSA | \$37.98 |
| 3272W | SLIDE ON RND FACEPLATE CSA | \$37.98 |
| 3276C-CP | ABS CABLE-DRIVE HANDLE RND | \$14.61 |
| 327C-2-MBL-PK | CABLE DRIVE OVERFLOW TIEPLATE ASSMBLY | \$38.75 |
| 327C-2-PB-PK | CABLE DRIVE OVERFLOW TIEPLATE ASSMBLY | \$38.75 |
| 327C-2-PK | CABLE DRIVE OVERFLOW TIEPLATE ASSMBLY | \$28.36 |
| 327C-2-W-PK | CABLE DRIVE OVERFLOW TIEPLATE ASSMBLY | \$38.75 |
| 327C-2XCP | CABLE-DRIVE TIE PLATE - EXT | \$15.44 |
| 327C-I-2 | TIE PLATE | \$13.38 |
| 327C-I-2A | TIE PLATE NUT | \$3.65 |
| 327CP | 1 HOLE FACE PLATE & SCREW | \$7.15 |
| 327TIE | PLASTIC TIE PLATE | NLA |
| 327TIE-2 | PLASTIC TIE PLATE 3 HOLE | \$5.53 |
| 329CP | TRIP LEVER FACE PLATE | \$18.24 |
| 330-S | CLICKER® -1/4"-20 STEM ASBLY | \$8.60 |
| 330AB-S | W/O CLICKER® CARTRIDGE | NLA |
| 330BCP-L | W/O CLICKER® CARTRIDGE | \$42.17 |
| 330BCP-S | W/O CLICKER® CARTRIDGE | \$42.17 |
| 330BN-L | W/O CLICKER® CARTRIDGE | \$77.75 |
| 330BN-S | W/O CLICKER® CARTRIDGE | \$77.75 |
| 330CP-L | W/O CLICKER® CARTRIDGE | \$23.95 |
| 330CP-S | CLICKER® CARTRIDGE / SMALL | \$19.89 |
| 330CP-XL | W/O CLICKER® CARTRIDGE - 3/8" | \$21.21 |
| 330MBCP-S | W/O CLICKER® CARTRIDGE MUSHROOM | \$43.41 |
| 330MBN-S | W/O CLICKER® CARTRIDGE MUSHROOM W/O CLICKER® CARTRIDGE MUSHROOM | \$85.07 |
| 330MMBL-S | W/O CLICKER® CARTRIDGE MUSHROOM W/O CLICKER® CARTRIDGE MUSHROOM | \$76.19 |
| 330MPOLN-S 330MVB-S | W/O CLICKER® CARTRIDGE MUSHROOM W/O CLICKER® CARTRIDGE MUSHROOM | \$76.19 |
| 330NVB-S | W/O CLICKER® CARTRIDGE | \$95.24 |
| 330PB-L | W/O CLICKER® CARTRIDGE | \$74.59 |
| 330PN-L | W/O CLICKER® CARTRIDGE | \$77.75 |
| 330PN-S | W/O CLICKER® CARTRIDGE | \$77.75 |
| 330VB-L | W/O CLICKER® CARTRIDGE | NLA \$07.20 |
| 330VB-L | W/O CLICKER® CARTRIDGE | \$97.20 \$97.20 |
| 330W-L | W/O CLICKER® CARTRIDGE | \$97.20 \$97.20 |
| 330W-S | W/O CLICKER® CARTRIDGE | |
| 3321ZCP-L | EURO TWIRL CURVE | \$97.20 \$50.85 |
| | 20.10 | φυυ.ου |



Section 05 - WASTE & OVERFLOW - Parts

| PART # | DESCRIPTION | LIST PRICE |
|-----------------------|--|--------------------|
| 332BBG-L | W/O CLICKER® EURO CARTRIDGE | \$88.51 |
| 332BBN-L | W/O CLICKER® EURO CARTRIDGE | \$85.55 |
| 332BBN-S | W/O CLICKER® EURO CARTRIDGE | \$85.55 |
| 332BCP-L | W/O CLICKER® EURO CARTRIDGE | \$49.15 |
| 332BCP-S | W/O CLICKER® EURO CARTRIDGE | \$49.15 |
| 332BCP-XL | W/O CLICKER® EURO CARTRIDGE 3/8" | \$49.16 |
| 332BLB-L | W/O CLICKER® EURO CARTRIDGE | \$110.64 |
| 332BMBL-L | W/O CLICKER® EURO CARTRIDGE | \$88.51 |
| 332BMW-L | W/O CLICKER® EURO CARTRIDGE | \$67.96 |
| 332BN-L | W/O CLICKER® EURO CARTRIDGE | \$61.82 |
| 332BN-S | W/O CLICKER® EURO CARTRIDGE | \$77.75 |
| 332BPB-S | W/O CLICKER® EURO CARTRIDGE | \$85.55 |
| 332BPOLN-L | W/O CLICKER® EURO CARTRIDGE | \$85.55 |
| 332BPOLN-S | W/O CLICKER® EURO CARTRIDGE | \$88.51 |
| 332BVB-L | W/O CLICKER® EURO CARTRIDGE | \$85.55 |
| 332CP-L | W/O CLICKER® EURO CARTRIDGE | \$16.27 |
| 332CP-S | W/O CLICKER® EURO CARTRIDGE | \$16.27 |
| 332CP-XL | W/O CLICKER® EURO CARTRIDGE | \$16.27 |
| 332MBL-L | W/O CLICKER® EURO CARTRIDGE | \$61.82 |
| 332MBL-S | W/O CLICKER® EURO CARTRIDGE | \$77.64 |
| 332VB-L | W/O CLICKER® EURO CARTRIDGE | \$61.82 |
| 332VB-S | W/O CLICKER® EURO CARTRIDGE | \$77.75 |
| 332W-L | W/O CLICKER® EURO CARTRIDGE | \$61.82 |
| 3333-L | CLICKER® -5/16" STEM ASBLY | \$8.39 |
| 3333-XL | CLICKER® -3/8" STEM ASBLY | \$6.72 |
| 334-L | W/O RUBBER PLUG (1-13/16") | \$2.00 |
| 334-S | W/O RUBBER PLUG (1-1/2") | NLA |
| 334CP | CLAWFOOT CHROME PLUG | \$23.80 |
| 3388CP-L | INTEGRAL DRAIN STRAINER | \$29.15 |
| 338CP-L | W/O COARSE THRD STRAINER | \$19.79 |
| 338CP-S | W/O FINE THRD STRAINER | \$20.93 |
| 338CP-SX | W/O FINE THRD STRAINER | \$19.82 |
| 338CP-XL | W/O COARSE THRD STRAINER 3/8" | \$24.78 |
| 338HC | 338 LARGE HAIR CATCHER | NLA |
| 338PB-L | W/O STRAINER - COARSE THRD | \$60.04 |
| 338PN-L | W/O COARSE THRD STRAINER W/O COARSE THRD SS STRAINER | \$60.04 |
| 338SS-L | W/O COARSE THRD SS STRAINER W/O FINE THRD SS STRAINER | \$12.34 |
| 338SS-S | W/O FINE THRU SS STRAINER W/O LARGE SS STRAINER - SPEC | \$8.95 |
| 338SS-SP 338SSBN-L | W/O COARSE THRD SS STRAINER | \$17.25 |
| 338SSBN-L | W/O COARSE TRAINER W/O FINE THRD SS STRAINER BN | NLA \$32.65 |
| 338VB-L | W/O STRAINER - COARSE THRD | \$32.65 |
| 338W-L | W/O STRAINER - COARSE THRD | \$60.04 \$84.06 |
| 3412BCP | EURO TIP TOE CARTRIDGE | \$50.29 |
| 3412BN | EURO TIP TOE CARTRIDGE | \$62.87 |
| 341AB | W/O TIP-TOE CARTRIDGE | \$50.18 |
| 341CP | W/O TIP-TOE CARTRIDGE | \$14.19 |
| 343A | W/O DRAIN REDUCING ADAP | \$50.18 |
| 343A-E | BRASS W/O ADAP. BUSHING | \$37.43 |
| 343A-K | W/O DRAIN REDUCING ADAP | NLA |
| 343AB | LIFT & TURN STRAINER | NLA |
| 343BN | LIFT & TURN STRAINER | \$89.90 |
| 343BN-S | SMALL LIFT & TURN STRAINER | NLA |
| 343CP-L | LARGE LIFT & TURN ASSEMBLY | \$42.34 |
| 343CP-S | LIFT & TURN STRAINER-SMALL | \$42.34 |
| 343PN | BRASS L&T STR PEARL NICKEL | \$112.38 |
| 343VB | LIFT & TURN STRAINER | \$112.38 |
| 343W | LIFT & TURN STRAINER | \$112.38 |

| PART# | DESCRIPTION | LIST PRICE |
|--------------------|---|---------------------|
| 0.45 4.45 | CARLE DRIVE OFFIAINER | |
| 345-1AB | CABLE-DRIVE STRAINER | \$62.46 |
| 345-1SS | CABLE-DRIVE STRAINER SS CABLE-DRIVE STRAINER | \$12.78 |
| 345-1VB | PLUG ADJUSTING SCREW & NUT | NLA |
| 345-2-1 345-2VB | CABLE-DRIVE PLUG | \$10.00 |
| 345-3 | CABLE-DRIVE WASTE BOLT STD | NLA cc. so |
| 345-4 | CABLE-DRIVE PUTTY RING | \$6.59 \$1.35 |
| 345-7 | WASTE BOLT STD (BRASS) | \$6.59 |
| 345-8 | WASTE BOLT EXT (BRASS) | \$7.21 |
| 345-I-1AB | CABLE DRIVE STRAINER | \$63.58 |
| 345-I-1AN | CABLE DRIVE STRAINER | NLA |
| 345-I-1BN | CABLE DRIVE STRAINER | \$63.58 |
| 345-I-1CP | CABLE DRIVE STRAINER | \$28.96 |
| 345-I-1VB | CABLE DRIVE STRAINER | \$63.58 |
| 345-I-1W | CABLE DRIVE STRAINER | \$63.58 |
| 345-I-2AB | CABLE DRIVE PLUG | \$62.26 |
| 345-I-2BN | CABLE DRIVE PLUG | \$62.26 |
| 345-I-2CP | CABLE DRIVE PLUG | \$17.26 |
| 345-I-2VB | CABLE DRIVE PLUG | \$62.26 |
| 345-I-2W | CABLE DRIVE PLUG | \$62.26 |
| 345-I-3 | WASTE BOLT/cw metal ring | \$6.59 |
| 345-I-8 | WASTE BOLT EXT & SPACER, BRASS | \$7.21 |
| 345-I-BN | PLUG, STRAINER, BOLT, SPACER | \$135.15 |
| 345-I-CP | PLUG, STRAINER, BOLT, SPACER | \$46.61 |
| 345-I27-1BN | CABLE DRIVE STRAINER 27" TUB | \$58.08 |
| 345-I27-1CP | CABLE DRIVE STRAINER 27" TUB | \$27.12 |
| 345-I27-1VB | CABLE DRIVE STRAINER 27" TUB | \$58.08 |
| 345-I27-2BN | CABLE DRIVE PLUG 27" TUB | \$58.08 |
| 345-I27-2CP | CABLE DRIVE PLUG 27" TUB | \$23.12 |
| 345-I27-2VB | CABLE DRIVE PLUG 27" TUB | \$58.08 |
| 345-I27-BN | CABLE DRIVE PLUG, STRAINER KIT | \$101.54 |
| 345-I27-CP | CABLE DRIVE PLUG, STRAINER KIT | \$52.13 |
| 345-STEM | BRASS STEM - CABLE DRIVE PLUG | \$5.75 |
| 3451-2BCP | CABLE-DRIVE PLUG EURO TOP | \$28.82 |
| 3451-2BN | CABLE-DRIVE PLUG EURO TOP | \$45.83 |
| 3451-2CP | CABLE-DRIVE PLUG EURO TOP CABLE-DRIVE PLUG EURO TOP | \$20.68 |
| 3451-2VB | | \$45.83 |
| 3451BCP | C-DRIVE EURO STRAINR/PLUG/BOLT C-DRIVE EURO STRAINR/PLUG/BOLT | \$52.13 |
| 3451CP | | \$40.73 |
| 345BN 345PN | STRAINER,PLUG,SPACER,LONG BOLT STRAINER,PLUG,SPACER,LONG BOLT | \$90.38 |
| 345PVD | STRAINER,PLUG,SPACER,LONG BOLT STRAINER,PLUG,SPACER,LONG BOLT | \$90.38 |
| 345RB | WASTE STRAINER, PLUG & BOLT | \$34.54 |
| 345VB | PLUG,STRAINER,BOLT-VB | \$28.06 \$130.63 |
| 347CP | LIFT & TURN STRAINER(DIE CAST) | \$130.63 |
| 347CP-2 | L & T STRAINER(DIE CAST) PLUG | \$23.67 |
| 348CP | W/O PUSH/PULL STR ASSEMBLY | \$29.46 |
| 350A | OVERFLOW TIE BAR (AL) | \$3.26 |
| 350P | OVERFLOW TIE BAR (PLASTIC) | \$2.18 |
| 35175AB | OVERFLOW 3/4" SCREW | \$14.85 |
| 35175AN | OVERFLOW 3/4" SCREW | \$14.85 |
| 35175BN | OVERFLOW 3/4" SCREW B.N. | \$14.85 |
| 35175CP | OVERFLOW 3/4" SCREW | \$1.88 |
| 35175VB | OVERFLOW 3/4" SCREW V.B. | \$14.84 |
| 351-1.5CP | OVERFLOW 1-1/2" SCREW | \$1.88 |
| 351-1RB | OVERFLOW TIE BAR 1" SCREW | \$1.88 |
| 351-2CP | OVERFLOW 2" SCREW | \$1.88 |
| 412-L | W/O STRAINER WASHER THICK | \$1.36 |



| PART # | DESCRIPTION | LIST PRICE |
|------------|--------------------------------|---------------|
| 413-L | W/O STRAINER WASHER (STD) | \$1.12 |
| 413-S | W/O STRAINER WASHER -THIN | \$0.95 |
| 414E | EURO TOP RUBBER SEAL | \$1.11 |
| 415 | W/O TIP-TOE RUBBER SEAL | \$0.77 |
| 417 | CABLE W/O S.S. PLUG SEAL | NLA |
| 420 | OVERFLOW GASKET (CONE) | \$1.80 |
| 421 | OVERFLOW GASKET (SPONGE) | \$2.44 |
| 423 | OVERFLOW (TANK TO BOWL) GASKET | NLA |
| 424 | OVERFLOW GASKET(CONELOCK) | \$2.94 |
| 425 | WASTE & OVERFLOW GASKET | \$2.00 |
| 428 | OVERFLOW GASKET - 314DC | \$4.14 |
| 5311 | PVC SANITARY TEE 1-1/2" | \$7.03 |
| 5316-L | PVC WASTE ELBOW - LARGE | \$6.28 |
| 5317 | PVC DIRECT DRAIN WASTE EL | NLA |
| 570-17B-R | BEAD CHAIN W/B COUPLING & RING | \$2.38 |
| 580-24B | #10 BEAD CHAIN W/B COUPLINGS | \$8.07 |
| 580-A | #10 A COUPLING | \$0.56 |
| 6311 | ABS SANITARY TEE 1-1/2" | \$6.40 |
| 6316-L | ABS WASTE ELBOW - LARGE | \$5.82 |
| 6316-S | ABS WASTE ELBOW - SMALL | NLA |
| 6317 | ABS DIRECT DRAIN WASTE EL | \$7.01 |
| CABLE-1000 | DRIVE CABLE | \$28.88 |
| CABLE-1500 | 1.5 METRE DRIVE CABLE | \$43.67 |
| CABLE-700 | DRIVE CABLE | \$20.23 |
| DDCK-A | DIR/ DRAIN-ABS CONV KIT | \$11.70 |
| WO-HCSS-Q | W/O HAIR CATCHER - CLICKER | \$14.92 |



US04-25LPG

Effective April 1, 2025


Section 06 - luxe






| PART # | PART# | PART # | PART # | FINISH | LIST |
|------------|-------------|---------------|----------------|--------|-------|
| Flat Round | Flat Square | Slotted Round | Slotted Square | FINISH | PRICE |









| Trim Top* - For Molded (preformed) Bases, 3" Drain Outlet | | | | | | | |
|---|------------|-----|------------|-----|-----------------|----------|--|
| | BCS.100.11 | NLA | BCS.150.11 | NLA | Chrome Plated | \$192.50 | |
| | BCS.100.22 | NLA | BCS.150.22 | NLA | Brushed Nickel | \$220.00 | |
| | BCS.100.33 | NLA | BCS.150.33 | NLA | Matte Black | \$330.00 | |
| | BCS.100.44 | NLA | BCS.150.44 | NLA | White | \$330.00 | |
| | BCS.100.55 | NLA | BCS.150.55 | NLA | Polished Nickel | \$330.00 | |
| | BCS.100.66 | NLA | BCS.150.66 | NLA | Venetian Bronze | \$330.00 | |
| | BCS.100.77 | NLA | BCS.150.77 | NLA | Luxe Bronze | \$330.00 | |
| | BCS.100.88 | NLA | BCS.150.88 | NLA | Brushed Gold | \$330.00 | |

| Trim Top* - For Tile Bases, 2" Drain Outlet | | | | | | |
|---|------------|------------|------------|------------|-----------------|----------|
| | BCS.102.11 | BCS.202.11 | BCS.152.11 | BCS.252.11 | Chrome Plated | \$220.00 |
| | BCS.102.22 | BCS.202.22 | BCS.152.22 | BCS.252.22 | Brushed Nickel | \$275.00 |
| | BCS.102.33 | BCS.202.33 | BCS.152.33 | BCS.252.33 | Matte Black | \$412.50 |
| | BCS.102.44 | BCS.202.44 | BCS.152.44 | BCS.252.44 | White | \$412.50 |
| | BCS.102.55 | BCS.202.55 | BCS.152.55 | BCS.252.55 | Polished Nickel | \$412.50 |
| | BCS.102.66 | BCS.202.66 | BCS.152.66 | BCS.252.66 | Venetian Bronze | \$412.50 |
| | BCS.102.77 | BCS.202.77 | BCS.152.77 | BCS.252.77 | Luxe Bronze | \$412.50 |
| | BCS.102.88 | BCS.202.88 | BCS.152.88 | BCS.252.88 | Brushed Gold | \$412.50 |

| | PART # | DESCRIPTION | FINISH | LIST PRICE |
|--|----------------------|------------------------|----------------|---------------|
| Trim Top* - Fo | or Tile Bases, Hexaç | gonal, 2" Drain Outlet | | |
| | BCS.502.11 | 2" Outlet, Hexagonal | Chrome Plated | \$440.00 |
| | BCS.502.22 | 2" Outlet, Hexagonal | Brushed Nickel | \$495.00 |
| | BCS.502.33 | 2" Outlet, Hexagonal | Matte Black | \$577.50 |
| | BCS.502.88 | 2" Outlet, Hexagonal | Brushed Gold | \$577.50 |
| No. of Control of Cont | | | | |

^{*}Underbody sold separately - See next page



US04-25LPG Effective April 1, 2025 Section 06 - luxe Underbody's*

| | | 0120 | matorial | O.y.o | PRICE | | |
|---|------------------|------------|----------------|----------------------------------|----------------------|--|--|
| Underbody* For Molded (preformed) Bases | | | | | | | |
| | BCS.10 | BCS.16 | BCS.14 BC | CS.18 BCS.20 | BCS.24 | | |
| | BCS.10 BCS.14 | 2" 2" | ABS ABS | Straight Side Discharge | \$13.20 \$71.50 | | |
| | BCS.16 BCS.18 | 2" 2" | PVC PVC | Straight Side Discharge | \$13.20 \$71.50 | | |
| | BCS.20 BCS.24 | 1.5" 2" | Brass Brass | Side Discharge Side Discharge | \$170.50 \$170.50 | | |


Underbody* For Tile Bases

| BCS.30 | BCS.36 | BCS.40 BC | CS.42 BCS.50 | BCS.52 |
|--------|--------|-----------|----------------|----------|
| BCS.30 | 2" | ABS | Straight | \$19.80 |
| BCS.36 | 2" | PVC | Straight | \$19.80 |
| BCS.40 | 1.5" | Brass | Side Discharge | \$181.50 |
| BCS.42 | 2" | Brass | Side Discharge | \$181.50 |
| BCS.50 | 1.5" | Cast Iron | Straight | \$44.00 |
| BCS.52 | 2" | Cast Iron | Straight | \$44.00 |

*Trim Tops sold separately - See previous page

| | PART # | DESCRIPTION | LIST PRICE |
|-------|-----------|--|---------------|
| Parts | | | |
| | SD-HCSS | 3" Stainless Steel Shower Drain Hair Catcher | \$12.52 |
| | SD-HCSS-2 | 2" Stainless Steel Shower Drain Hair Catcher | \$15.03 |

Notes



and done.



osbplumbing.com

Tel. 1.877.314.6040